Central banks and the absorption of international shocks (1890s to today)

Guillaume Bazot (Paris 8), Eric Monnet (PSE, CEPR), Matthias Morys (York)

November 22, 2024

Is autonomous monetary policy possible in financially open economies?

(ロ)、(型)、(E)、(E)、 E) の(()

- Is autonomous monetary policy possible in financially open economies?
- Trilemma (Mundell 1963, Obstfeld-Taylor 2004) or dilemma & global financial cycle (Rey 2013, Kalemli-Ozcan 2020)?

how do domestic interest rates react to an exogenous increase in the dominant international monetary policy rate (i.e. US today)?

◆□▶ ◆□▶ ◆臣▶ ◆臣▶ □臣 ○のへ⊙

What role for central bank balance sheets?

#### What role for central bank balance sheets?

- 1. Foreign exchange (FX) interventions to stabilize the exchange rate
- 2. Expansion of domestic assets (loans & securities) to stabilize the money market rate ('*elastic currency*')

- What role for central bank balance sheets?
  - 1. Foreign exchange (FX) interventions to stabilize the exchange rate
  - 2. Expansion of domestic assets (loans & securities) to stabilize the money market rate ('*elastic currency*')

2) might 'sterilize' 1), but not only

- What role for central bank balance sheets?
  - 1. Foreign exchange (FX) interventions to stabilize the exchange rate
  - 2. Expansion of domestic assets (loans & securities) to stabilize the money market rate ('*elastic currency*')

- 2) might 'sterilize' 1), but not only
- Possible only if UIP does not hold

# Contribution

Test if - and how - central bank foreign and domestic assets have responded to international interest rate shocks

▲□▶ ▲□▶ ▲ □▶ ▲ □▶ □ のへぐ

Has it contributed to the autonomy of monetary policy?

# Contribution

- Test if and how central bank foreign and domestic assets have responded to international interest rate shocks
- Has it contributed to the autonomy of monetary policy?
- Revisit the history of international monetary system /trilemma since the late 19th century

# New Data

- Monthly balance sheet of 23 central banks since 1891. + other monthly macro-financial variables.
- Why monthly? because effects of international shocks within 1 year (Miranda-Aggripino & Rey 2021, Bazot et al. 2022).
- Hand-collected. Primary sources (except US, UK, France). Need detailed & standardized categories.

### New Exogenous Monetary Policy Shocks

- Bauer-Swanson (2023): US Fed, 1989-2019
- Lennard (2018): Bank of England, 1880-1913 Romer-Romer (2004), US Fed since 1969
- for other periods, we build our own shock, based on "'high-frequency identification"' (daily interest rates, stock market price, and exchange rate) and purged from monthly macro variables (as in Cloyne et al. 2022).

# Results

 Systematic increase in domestic assets to stabilize domestic money market, in both floating & pegged countries (not only sterilization of FX interventions)

◆□▶ ◆□▶ ◆三▶ ◆三▶ 三三 のへぐ

# Results

- Systematic increase in domestic assets to stabilize domestic money market, in both floating & pegged countries (not only sterilization of FX interventions)
- Key to relax constraints of fixed exchanged rates (Gold standard: response to ↑ BoE 100bps was 20bps. — 40bps in full sample). CBs not playing 'rules of the game'.

# Results

- Systematic increase in domestic assets to stabilize domestic money market, in both floating & pegged countries (not only sterilization of FX interventions)
- Key to relax constraints of fixed exchanged rates (Gold standard: response to ↑ BoE 100bps was 20bps. — 40bps in full sample). CBs not playing 'rules of the game'.
- Key to tame global financial cycle in recent times (CB rate remain stable or decrease, while asset returns rise, Miranda-Agrippino & Rey 2020)

## Implications

- Key to reintroduce central bank balance sheets in literature on trilemma and global financial cycle
- Deepening of international financial markets increases the reliance on the absorbing role of central bank balance sheets (*elastic currency*)

# Data

- Annual balance sheets of central banks always published in annual report, for the State or shareholders. Often retrospective series built by CBs or historians. Low level of aggregation. See Ferguson et al. 2023 (17 countries since 16th century).
- Monthly (or higher frequency) balance sheets more difficult to find.
- Sources: BdF archives for dozen central banks until 1950s; CB publications & archives; (IMF for international reserves since 1956.)

Banque impériale d'Allem									nagr	agne_		
Dates.	En Cristo	- fðillits 4 . l' flat.	-13illets ds mater Bargers	Gold.	Circulation .	he	Compta la st aubus Sugarta Vice	Patofuille	A San Car	Emst Ne l'Escompte	Const 41 Notiond	
1948 Juni 1 15 10 Sitist 3 1	141.5 113.0 915.2 913.0 926.3 457.0	18.5 18.3 19.8 19.9 20.8 22.1	101.2 13.9 12.6 11.6 10.5	379.2 915.3 945.7 945.7 958.4 958.4	1.046.3 1.040.8 1.056.5 1.012.6	- 60.5 + 56.9 + 145.9 + 148.4 + 148.4 + 148.4 + 263.6	3 43 .5 4 00.2 4 40.2 4 43 .4 4 80.7 4 80.7 4 80.4	672.5 582.0 564.4 568.7 535.8 512.2	128.1 188.2 82.2 87.9 82.6 82.6	5%. (14 %	160 159.75 159.70 159.30 159.30	
More 1							818.5 898.6 891.2			3 (U (U)	159.60 159.70 160.40	

#### Saldos semanales de los rubros más importantes del Activo y Pasivo del Banco Central de Chile durante el año 1937

Redescu a Ios Ba Accioni	ncos al p	cuentos úblico	Préstamos al Fisco	Préstamos a Municipali- dades	Préstamos con garantia de productos	la Caja de	Pristamos a Instituciones Hipotecarias	Descuentos a Instituciones	Redescuentos a Caja Créd. Agrario Ley 4.806 y 6.006	y Descuentos a la Indus-	D. L. N - 304	Préstamos Caja Crédito Popular Ley 5.398
2 17.14 11.15 1.88 9 29.37 4 33.72 4 7.02 9 4.59 9 11.57 8 20.37 15.82 9 6.95 9 13.22	0.436     20       5.226     19       7.963     18       7.083     16       0.391     16       8.872     15       2.514     16       7.038     13       0.513     15       3.199     15	(313.626 (318.008 (557.029) (687.278) (661,639) (072.210) (970.274) (980.114) (560.265) (056.943) (281.155) (310.582)	690.147.676 690.147.676 690.147.676 690.147.676 690.147.676 690.147.676 690.147.676 690.147.676 790.147.676 790.147.676 790.147.676 790.147.676	8.339.780 8.339.780 8.339.780 8.339.780 8.339.780 8.339.780 8.339.780 8.339.780 8.339.780 8.339.780	$\begin{array}{c} 1.617.544\\ 1.401.900\\ 1.216.005\\ 1.216.760\\ 954.200\\ 961.290\\ 1.569.850\\ 2.226.350\\ 2.194.550\\ 4.655.850\\ 4.655.8700\end{array}$	1.000.000	$\begin{array}{c} 10.491.065\\ 10.491.055\\ 10.491.065\\ 10.491.065\\ 10.491.065\\ 10.491.065\\ 10.491.065\\ 10.491.065\\ 10.491.065\\ 10.491.065\\ 10.451.065\\ 10.491.065\\$	57.330.122 57.208.122 57.170.122 57.174.122 52.557.987 51.411.323 54.371.323 54.360.323 52.166.681 52.107.116 50.125.833 50.050.822	9.208.437 9.713.524 8.914.393 8.351.563 12.259.166 11.468.608 10.972.824 10.144.572 13.325.682 10.952.717 10.952.717	54.472.827 55.184.038 55.659.849 50.936.970 33.300.201 71.349.639 98.165.952 115.673.432 15.767.193 15.631.726 15.631.726	(23,890) (23,890) (23,690) (23	3.750.000 4.000.000 4.000.000 3.975.000 3.975.000 3.975.000 3.975.000 3.950.000 3.950.000 3.950.000 3.950.000

Total Liabilities or Assets	Gold	A	Foreign <sup>1</sup> Exchange	Gevr. oz														
Liabilities	Gold	Silver	Foreign <sup>1</sup> Exchange	Govr. or														
Liabilities	Gold	Silver	Foreign <sup>1</sup> Exchange	Gevr. or		Securities		ASSETS										
Liabilities	Gold	Silver	Foreign <sup>1</sup> Exchange	Gowr, or		Securities												
				Under 2 yrs.		Ind. Dev. Bank Cap. Stock	Other Securities	Total										
390.3	180.5 179.8 225.7	1.6	4.2 14.9 64.3	30.9 82.3 181.9	83.4 91.6 49.9	Ē	12.2	114.3 186.1 231.8										
1,948.6 1,926.2 2,058.6 2,125.9 2,350.3 2,444.1 2,381.4 2,437.2	*		1.0 2.0 74.2 111.7 117.9 77.2 55.1	1,197.4 1,022.0 1,233.7 1,781.4 1,229.3 1,141.8 1,459.8 1,376.6	708.2 858.5 779.1 227.8 712.5 1,049.3 767.2 893.7	15.0 25.0 25.0 25.0 25.0 25.0 25.0 25.0 2	- 5.5 247.9 89.0 13.0 23.4	1,920.6 1,905.6 2,037.7 2,039.7 2,214.7 2,305.1 2,265.0 2,318.6										
2,329.0 2,311.4 2,381.4	Ξ.	Ξ	42.9 67.6 77.2	1,288.7 1,214.3 1,459.8	896.1 957.3 767.2	25.0 25.0 25.0	35.8 12.4 13.0	2,243.6 2,208.9 2,265.0	( <b>7</b> )	•	2	•	<	≡→		=	5	مرد

# Standardized central bank balance sheet

ASSET	LIABILITY
1. International portfolio	3. Circulation (banknotes)
1.1 Metallic reserves:	
gold and silver	4. Deposits
1.2 Foreign exchange reserves	4.1 Deposits of financial institutions
1.3 Other international reserves	4.2 Deposits of non-financial institutions
2. Domestic portfolio	4.3 Deposits of the government
2.1 Discount loans	
2.2 Advances and	
other collateralized lending	
2.3 Open market operations	
2.4 Special loans	
2.5 Direct loans to the government	

▲□▶ ▲□▶ ▲目▶ ▲目▶ 目 りへぐ

# Sample of countries

Countries covered since 1891 (twelve)	Year
Austria	1891
Belgium	1891
Denmark	1891
Finland	1891
France	1891
Germany	1891
Netherlands	1891
Norway	1891
Portugal	1891
Spain	1891
Sweden	1891
United Kingdom	1891
Pre-World War I additions due to later foundation (four)	Year
Italy	1894
Japan	1897
Switzerland	1908
United States	1914
Interwar additions (seven)	Year
South Africa	1922
Chile	1926
Mexico	1926
Colombia	1929
Argentina	1935
Canada	1935
India	1935

◆□ > < 個 > < 差 > < 差 > < 回 > < < 0,0</p>

#### New Exogenous Monetary Policy shocks

- A interest rate change is exogenous if: i) not anticipated by markets (interbank & exchange) the day before (and change between board meetings); ii) unrelated to contemporary macro-financial developments observed by the central bank.
- in spirit of Bauer & Swanson (2023) (but not intraday data...). Close to Cloyne et al. (2022) on Bundesbank 1974-1998.

$$\Delta r_d^{\text{ref}} = \beta_0 + \beta_1 r_{d-1}^{\text{ref}} + \beta_2 \Delta r_{d-1}^{\text{ref}} + \sum_j \gamma_{j,p} y_{d-1}^j + \sum_j \phi_j \Delta_{d-1 \to d-T} y^j + \epsilon_d$$
(1)

$$\Delta r_m^{\text{ref}} = \sum_k \sum_{p=1}^4 \theta_{k,p} x_{m-p}^k + \sum_k \sum_{p=1}^4 \mu_{k,p} \Delta x_{m-p}^k + \epsilon_m \qquad (2)$$

・
・
・
・
・
・
・
・
・
・
・
・
・
・
・
・
・
・
・
・
・
・
・
・
・
・
・
・
・
・
・
・
・
・
・
・
・
・
・
・
・
・
・
・
・
・
・
・
・
・
・
・
・
・
・
・
・
・
・
・
・
・
・
・
・
・
・
・
・
・
・
・
・
・
・
・
・
・
・
・
・
・
・
・
・
・
・
・
・
・
・
・
・
・
・
・
・
・
・
・
・
・
・
・
・
・
・
・
・
・
・
・
・
・
・
・
・
・
・
・
・
・
・
・
・
・
・
・
・
・
・
・
・
・
・
・

### Theoretical framework

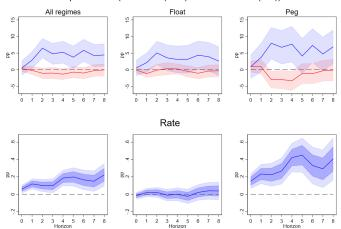
- The (simplified) central bank balance sheet:
- $\blacktriangleright$  D + I = L
- with D the domestic portfolio (loans and securities), I international reserves L short-term liabilities
- Objective of the central bank:  $i_t = i^T$
- Stabilize money market rate:  $D \uparrow, L \uparrow$  if  $i_t > i^T$
- Stabilize exchange rate through I↓ (D offsets I and L→ if sterilized FX interventions)
- If UIP perfectly holds, no need for movement in D and I. But UIP wedge (Kalemli-Ozcan 2020; Jeanne 2023):i<sub>t</sub> = i<sup>\*</sup><sub>t</sub> + E(e<sub>t+1</sub> − e<sub>t</sub>) + σ<sub>t</sub>

# Estimations

- Local projections
- $y_{i \in g, t+h}^{k} = \\ \alpha_{i \in g} + \Phi_{h}(L) Y_{t-1} + \beta_{h} \Delta r_{t}^{*} + \Psi_{h}(L) X_{t} + month + trend + \epsilon_{h,i \in g,t}$
- for a country i in group g
- year-on-year change for CB variables to account for seasonality.
- Benchmark case: England leading country until 1931; US from 1945.
- Many controls for domestic & international business cycles (output, consumer and asset prices)
- Full sample: standardized shocks over different periods as an IV (Romer-Romer 1969-1988; Bauer-Swansson 1989-2019; our shock otherwise)

# Benchmark case: full sample (open economies)

without foreign exchange control (IRR).

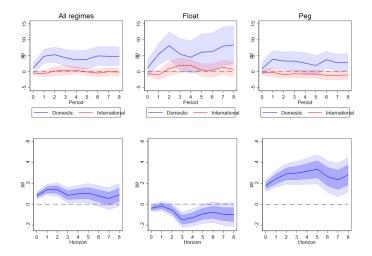


Liquid Assets (Domestic (blue) vs International (red))

◆□▶ ◆□▶ ◆三▶ ◆三▶ 三三 - のへで

# Benchmark case: full sample (open economies)


"without de jure capital control (QT-CI)".



▲□▶ ▲圖▶ ▲匡▶ ▲匡▶ ― 匡 … のへで


# Closed economies

#### "Capital controls"



#### Liquid assets (Domestic (blue) vs International (red))

Rate



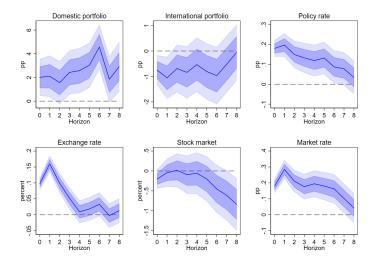
▲□▶ ▲圖▶ ▲匡▶ ▲匡▶ ― 匡 … のへで

# Summary of findings

- Systematic increase in CB domestic assets after international shock
- Consistent with low pass through under fixed-exchange rates (30-40bp)

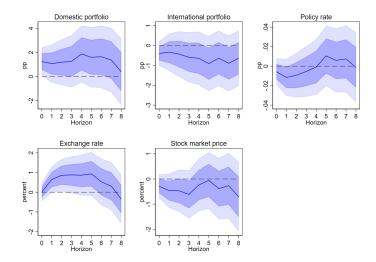
- Adjustment under floating exchange rates not automatic
- Next steps: different historical periods

# First Globalization. Gold standard (peg)

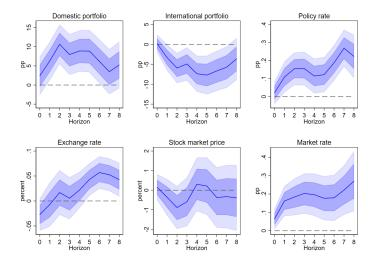


◆□▶ ◆□▶ ◆三▶ ◆三▶ 三三 - のへで

# First Globalization. Floating countries

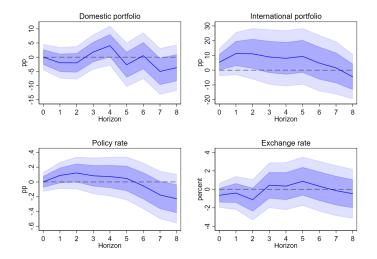


# Interwar Gold standard



▲□▶ ▲□▶ ▲ 三▶ ▲ 三▶ 三三 - のへぐ

# Bretton Woods, 1947-1958

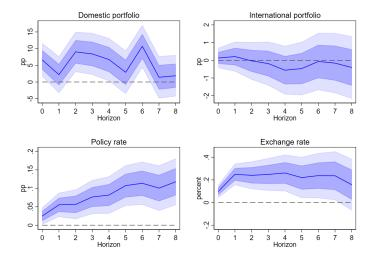


~ ~ ~ ~ ~

æ

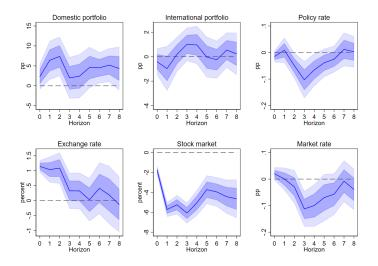
ヘロト 人間ト 人間ト 人間ト

# Bretton Woods, 1959-1971



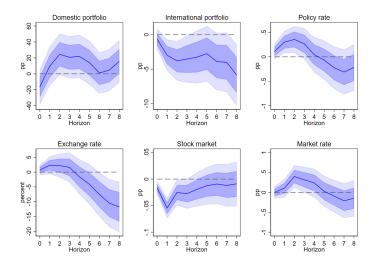
◆□▶ ◆□▶ ◆三▶ ◆三▶ 三三 のへで

# Second Globalization. Floating countries/Advanced economies. Bauer-Swanson (2023) US shocks.



▲□▶ ▲圖▶ ▲匡▶ ▲匡▶ ― 匡 … のへで

# Second Globalization. Emerging markets. Bauer-Swanson (2023) US shocks.



▲□▶ ▲□▶ ▲ 三▶ ▲ 三▶ 三 のへぐ

Summary + other results/robustness checks in the paper

- CB balance sheets always active under financial openness & globalization
- in fixed exchange rate, CB elastic currency gives margins of maneuver (relative to trilemma).
- in floating exchange rate today, help to manage the dilemma
- EM CBs face difficulties to stabilize money market (Kalemli-Ozcan 2020, DeLeo et al. 2023)
- Reaction of domestic assets not only FX sterilization
- Robust to different currency denomination of FX assets (domestic, USD, SDR). But USD denomination overestimates FX reaction
- Robust to alternative monetary policy shocks


# Conclusion

- Key historical role of CB's elastic currency to absorb international monetary shocks.
- Reliance on central bank's elastic currency has grown with financial globalization.

▲□▶ ▲□▶ ▲ 三▶ ▲ 三▶ 三 のへぐ

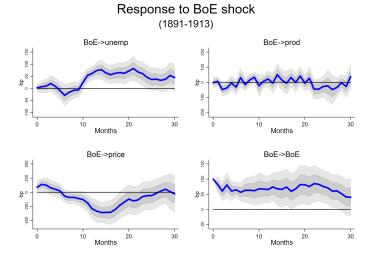


Backup slides



ふして 山田 ふぼやえばや 山下

Figure: Response to an exogenous monetary policy shock. England, classical gold standard.



#### Figure: \*

Note: Decreases (in basic points) of the unemployment rate, the appual

Figure: Response to an exogenous monetary policy shock. England, gold exchange standard.

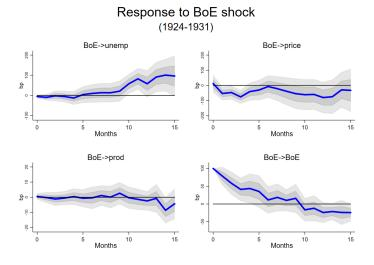
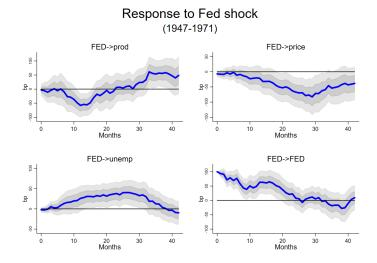


Figure: \*

Note: Perpenses of the unemployment rate, the appulsion rate and the  $\gamma^{(2)}$ 

Figure: Response to an exogenous monetary policy shock. USA, Bretton Woods.



#### Figure: \*

Note: Responses of the unemployment rate, the annual inflation rate and the  $\gamma$ 

Figure: Response to an exogenous monetary policy shock. USA, post Bretton Woods (1973-2019)

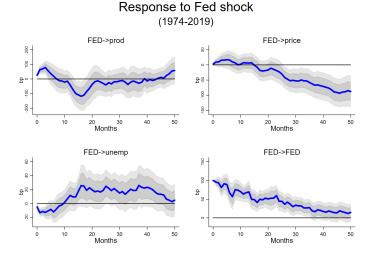


Figure: \*

(ロト(引)(言)(言)) Note: Demonstration of the computation of the computation of the

#### Theoretical framework

- The (simplified) central bank balance sheet:
- $\blacktriangleright$  D + I = L
- with D the domestic portfolio (loans and securities), I international reserves (gold, foreign exchange, etc.), L short-term liabilities (banknotes and bank reserves).

- Objective of the central bank:  $i_t = i^T$
- "'Elastic currency"':  $D \uparrow, L \uparrow \text{ if } i_t > i^T$

## Open economies (floating)

- How does the central bank react to an increase in i<sup>\*</sup><sub>t</sub>?
- ▶ UIP with floating exchange rate:  $i_t = i_t^* + E(e_{t+1} e_t) + \sigma_t$
- σ<sub>t</sub> is UIP wedge (or premium). (Kalemli-Ozcan -Varela 2022 etc.)
- if  $E(e_{t+1} e_t) < 0$  and  $\sigma_t = 0$ , no need for a central bank.

- ▶ If not,  $D \uparrow$  to offset the effect of  $\sigma_t$  on  $i_t$
- The central bank has a reaction function  $D(\sigma)$

## Open economies (fixed)

▲ロ ▶ ▲周 ▶ ▲ 国 ▶ ▲ 国 ▶ ● の Q @

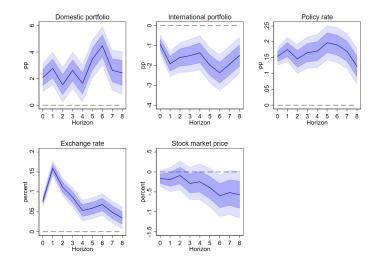
- ▶  $I \downarrow$  to offset the effect of  $\chi_t$  on  $i_t$  (FX interventions)
- ▶  $D \uparrow$  to offset the effect of  $\sigma_t$  on  $i_t$

#### Foreign exchange interventions

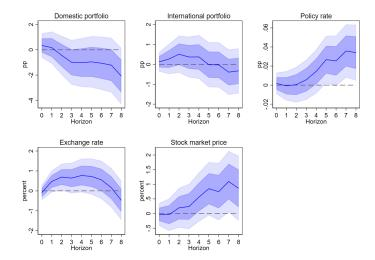
- ▶ Unsterilized if  $I \downarrow$  and  $D \rightarrow$  (so  $L \downarrow$  and  $i^T \uparrow$ )
- ▶ Sterilized if  $I \downarrow$  and  $D \uparrow$  (and  $L \rightarrow$ )
- Sterilized FX interventions long thought to be ineffective, but revised view (Gabaix Maggiori 2015, Blanchard et al. 2015, Weber & Naef 2022 etc.)
- Important: if *I* ↓, *D* ↑ and L ↑, the central bank does more than sterilizing.

▲□▶ ▲□▶ ▲□▶ ▲□▶ ■ ● ●

## Gold standard peg. Our shock.

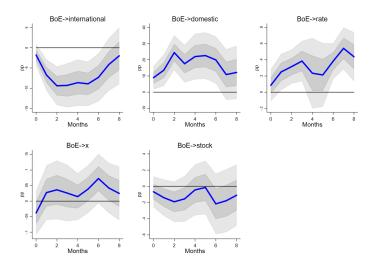


#### 1st Globalization. Floating. Our shock.



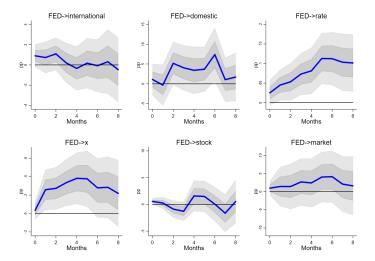
▲ロト ▲御 ト ▲ 臣 ト ▲ 臣 ・ 今 Q ()・

# Interwar gold standard (1925-1931). Our shock (BoE).



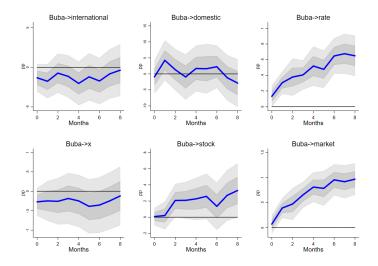
▲□▶ ▲□▶ ▲ 三▶ ▲ 三▶ 三 のへぐ

# Bretton Woods (1946-1971). Our shock (Fed).



◆□▶ ◆□▶ ◆三▶ ◆三▶ 三三 - のへで

# European Monetary System, 1980-1991. Our shock (Bundesbank).



▲□▶ ▲□▶ ▲三▶ ▲三▶ 三三 のへで

# Summary

- Consistent with previous results and with trilemma (Obstfeld-Taylor 2004, Obtsfeld et al. 2019).
- CB balance sheet can round the corner of trilemma in fixed-exchange rate regime (gold standard). No need if strong capital controls
- EMS: unique case where central banks decided to follow fully leading country (anticipate monetary union).

## FX valuations

- Domestic portfolio of CBs not at market value.
- International reserves are in floating exchange rates. Value changes with exchange rate and security prices.
- In practice, not revalued every month. But every quarter (or year).
- Revaluation does not affect monetary Liability (because revaluation acccount).
- Falling price of securities → downward bias (but small according to CBs)
- $\blacktriangleright$  Exchange rate depreciation  $\rightarrow$  upward bias if in local currency
- ► Exchange rate depreciation → downward bias if in USD (because other reserve currency depreciate). More muted if in SDRs.

### FX valuations

- Liability and domestic portfolio have no bias.
- No bias in fixed-exchange rate (always valued at parity).
- We expect bias to be small for short-term reaction (because no monthly revaluation)
- For recent period, we compare FX reserves in SDRs, USD and local currency.
- if reserves in USD or SDR, all biases (securities & x rate) are downward.

▲□▶ ▲□▶ ▲□▶ ▲□▶ ■ ●の00

 Results: only FX in USD (valued by IMF) decrease significantly.