

Systematic bailout guarantees and tacit coordination

Christoph Bertsch, Claudio Calcagno and Mark Le Quement

October 2014

WORKING PAPERS ARE OBTAINABLE FROM

Sveriges Riksbank • Information Riksbank • SE-103 37 Stockholm Fax international: +46 8 787 05 26 Telephone international: +46 8 787 01 00 E-mail: info@riksbank.se

The Working Paper series presents reports on matters in the sphere of activities of the Riksbank that are considered to be of interest to a wider public. The papers are to be regarded as reports on ongoing studies and the authors will be pleased to receive comments.

The views expressed in Working Papers are solely the responsibility of the authors and should not to be interpreted as reflecting the views of the Executive Board of Sveriges Riksbank.

Systematic bailout guarantees and tacit coordination*

Christoph Bertsch¹, Claudio Calcagno² and Mark Le Quement³

¹Research Division, Sveriges Riksbank
 ²Department of Economics, European University Institute
 ³Department of Economics, University of Bonn

Sveriges Riksbank Working Paper Series No. 289 July 2014

^{*}We thank two anonymous referees, as well as Franklin Allen, Elena Carletti, Chiara Fumagalli, Piero Gottardi, Bruce Lyons, Stan Maes, Massimo Motta, Nicola Pesaresi, Jean-Charles Rochet, Maarten Pieter Schinkel, Paul Seabright, Jan-Peter Siedlarek, Thibaud Vergé and Eliana Viviano for their feedback and helpful comments. We also wish to thank participants at the EARIE 2010 conference and seminar participants at the European University Institute for helpful discussions. This paper was formerly circulated under the title "State aid and tacit collusion". It was part of the Ph.D. thesis of Christoph Bertsch and Claudio Calcagno. All remaining errors are ours. The views expressed in this paper are solely the responsibility of the authors and should not be interpreted as reflecting the views of Sveriges Riksbank.

Correspondence: Christoph Bertsch, Research Division, Sveriges Riksbank, SE-103 37 Stockholm. Email: christoph.bertsch@riksbank.se. Phone: +46-87870498.

Abstract

Both the academic literature and the policy debate on systematic bailout guarantees and Government subsidies have ignored an important effect: in industries where firms may go out of business due to idiosyncratic shocks, Governments may increase the likelihood of (tacit) coordination if they set up schemes that rescue failing firms. In a repeated-game setting, we show that a systematic bailout regime increases the expected profits from coordination and simultaneously raises the probability that competitors will remain in business and will thus be able to 'punish' firms that deviate from coordinated behaviour. These effects make tacit coordination easier to sustain and have a detrimental impact on welfare. While the key insight holds across any industry, we study this question with an application to the banking sector, in light of the recent financial crisis and the extensive use of bailout schemes.

JEL classification: D43, G21, K21, L41

Keywords: competition policy, systematic bailout guarantees, collusion, banking, State aid

1 Introduction and motivation

The financial crisis and its aftermath have been affecting the global economy since 2007. This has involved the bankruptcies of a large number of global firms, including major financial institutions. State intervention in the form of bailouts has been playing a major role, with Governments rushing to rescue not only a large fraction of their financial industries, but also other major industries like the automotive one. The banking sector has recently appeared to enjoy some degree of explicit bailout guarantees for systemic financial institutions that were deemed to be "too-big-to-fail".¹

Research studying the economic effects of bailouts has focused on firms' *unilateral* incentives, as opposed to their coordinated behaviour. Arguments against Government intervention typically revolve around the distortion of the competitive process and the moral hazard issue: if firms expect that the Government will intervene to help them in case of failure (or in adverse circumstances more generally), these may have the incentive to take excessive risks.² On the other hand, arguments in favour of intervention range from distributional considerations to the potential resolution of existing market failures.³

In this article, by contrast, we focus on the effect of bailouts on the incentives to engage in *coordinated* behaviour. In particular, we develop a simple (infinite-horizon) model that shows that a Government policy aimed at systematically bailing out firms in the presence of negative idiosyncratic shocks facilitates (tacit) coordination. To our knowledge, this result had not been previously identified.

¹Apart from the fiscal burden imposed, bailouts and Government subsidies entail some thorny legal considerations, especially in the European Union (EU), where Article 107 of the Treaty on the Functioning of the European Union defines and sets restrictions on "State aid" measures (or Government subsidies) that confer, through public resources, economic advantages to selected entities, affecting trade between EU Member States.

²Beck et al. (2010) discuss in a policy report state-supported schemes for financial institutions and their implications for competition, as well as European competition policy.

³In the financial sector, for example, intervention (including that of a Central Bank) is often justified on the grounds of preserving the stability of the financial system. Bankruptcies of individual banks may trigger contagion effects across the sector (through the interbank and asset markets), and may also harm consumers directly through the loss of private deposits (subject to national deposit insurance schemes).

Think of an oligopolistic industry where firms may receive random idiosyncratic shocks that would force them out of business, absent Government intervention. Now consider a Government policy that systematically bails out any firm that has been subject to such a shock. This policy would make tacit coordination easier to sustain in such industry because of two effects that work in the same direction.

First, the net present value of tacit coordination is higher if a firm knows it will stay in business forever: with systematic bailouts, a firm knows that it will earn a share of industry profits in the future for sure; absent intervention, after receiving a negative shock, it would go out of business and no longer earn any profit from that point on. Second, the consequences from deviating from a tacit coordination path are harsher in a scenario with systematic bailouts: absent such bailouts, a firm that has deviated may be "lucky" and face no punishment from its competitors in future periods because (with some probability) such competitors may have received a negative shock and may not be in business at the point when the punishment would take place; such a scenario could not occur in the presence of systematic bailouts, that is, competitors would be in business and would carry out the punishment strategy, according to a standard supergame framework.⁴

We study this problem through an application to the banking sector, as it has recently received much attention due to large bailouts. However, we also show that the model and its implications are general and can be relevant to many industries. Several industry features are typically considered of as potentially facilitating coordination, such as stable demand, homogeneous products, limited innovation, symmetric cost structures and market transparency.⁵ Whether the banking industry actually meets these criteria is a matter of discussion. Our main insight is that keeping all factors

⁴The results from our main analysis rely on the provision of systematic bailouts. A bailout for systemically important institutions was not always guaranteed in the past. For example, while Bear Stearns received a bailout, Lehman Brothers had to file for bankruptcy in 2008. However, after the Lehman Brothers experience policy-makers became highly reluctant to let a systemically important bank fail. Symptomatically, the European Commission has departed from their principle of "one-time-last-time" aid a number of times (especially so in the latest financial crisis) where *ex post* this would have been detrimental for the economy (see European Commission (2004) for the principle and European Commission (2009) for its relaxation). In Section 5, in any event, we show that our results remain valid in the presence of a stochastic bailout regime (i.e. where firms are bailed out only with some probability).

⁵A clear exposition of the economics of tacit coordination can be found in Ivaldi et al (2003).

equal, a commitment to bail firms out may facilitate collusion.

We proceed as follows: Section 2 briefly considers the relevant literature. Section 3 presents the main model. Section 4 shows and discusses the results, including the implications for welfare. Section 5 discusses the robustness of the results, after relaxing some of the assumptions made in the main model. Section 6 concludes and offers some possible extensions.

2 Related literature

There is not a vast literature on the competitive effects of bailout guarantees or on the economics of State aid as such, somewhat in contrast to the richness of the literature on subsidies and trade.⁶ Bailout guarantees and Government subsidies are criticised by economists, as they may lead to a variety of inefficiencies. In the financial sector, bailout guarantees are sometimes believed to foster excessive risk-taking and over-investment due to moral hazard problems. For this reason and due to the opacity of banks, trading off the costs and benefits of financial sector bailouts is subtle (see Gale and Vives (2002) and Freixas et al. (2004)). However, ex-post bailouts may sometimes be justified in the interest of financial stability.

In relation to Government subsidies and their competitive effects more generally, Besley et al. (1999) discuss two broad classes: externalities arising from aid (strategic trade policy, tax competition and economic geography considerations) and inefficient competition between Governments. Dewatripont and Seabright (2006) go beyond intergovernmental issues and build a model where local politicians invest in wasteful projects purely to show their diligence and win votes. Collie (2000) instead proposes an economic explanation of why individual States may have an incentive to subsidise firms with the aim of reducing oligopolistic distortions. He shows that a multilateral institution responsible for prohibiting subsidies can increase welfare.

Friederiszick et al. (2008) review the efficiency rationales for aid (tackling market failures such as externalities, public goods, asymmetric information and lack of coordination) as well as equity

⁶An extensive review of the role and the effects of State aid can be found in Nitsche and Heidhues (2006). For an equally policy-oriented approach based on economic theory, the reader is also directed to OFT (2004) and Buelens et al. (2007) and Spector (2009).

considerations. They also point towards cross-border (positive) externalities in the case of EU State aid. Their paper then highlights the potential costs of State aid (beyond the direct cost of intervention) such as anti-competitive effects, "picking wrong winners" and international spillover effects. Among the potential distortions of competition, they list the support of inefficient production; the distortion of dynamic (inter-temporal) incentives; the potential increase in market power; and the distortion of production and location decisions across EU countries. Finally, they propose an actual effects-based framework to assess whether particular State aid measures should be approved. Martin and Valbonesi (2008) develop a model of the impact of State aid on market structure and performance in an integrating market (i.e. a common market with increasing trade flows) and find that in equilibrium Governments grant State aid, reducing common market welfare. However, they do not consider tacit coordination.

Hainz and Hakenes (2012) compare the efficiency properties of five options to grant State aid to firms (some of which would also feed through to the banking system). The most efficient option is shown to depend on the tax distortion and the informational cost needed to select the "good" firms. Finally, recent unpublished work by Schinkel and Randag (2012) suggests that tacit coordination may play a role in the banking industry. Schinkel and Randag consider the Dutch mortgage market after State aid was granted to several Dutch commercial banks in 2009. They observe a substantial increase in Dutch mortgage rates against a downward trend of mortgage rates in Europe. The authors argue that coordinated behaviour in the Dutch mortgage market was facilitated because the European Commission imposed price leadership bans on the affected banks as part of their restructuring conditions.⁷

Instead, our model focuses on the effects of bailout guarantees on the incentives of firms to coordinate their behaviour. In the case of banking, it may be beneficial to sacrifice some level of competition in the interest of financial stability.⁸ However, this relationship is rather complex and

⁷The effect of price leadership on the viability of coordination, however, is debated in the theoretical literature (see Mouraviev and Rey (2011) who show that price leadership can facilitate coordination).

⁸See Carletti (2008) for an excellent survey on this trade-off.

both empirical and theoretical results are far from being clear-cut.⁹ ¹⁰ This debate is nevertheless beyond the scope of our paper, since we only take banking as an example and our model is not sector-specific.

In industrial economics, models of tacit coordination have been applied extensively, but not in the context of systematic bailout guarantees. Our model adopts the standard framework of tacit coordination for repeated oligopoly interaction (originally due to Stigler (1964)).

3 Model

In this paper we develop a model on the relationship between systematic bailout guarantees and tacit coordination. Given the particular amount of attention received by the financial sector in relation to bailout schemes following the onset of the 2007-2008 financial crisis, our paper offers an application to the banking industry (Section 5.3 shows that the results can be easily transposed to any industry).

The basic building block of our model is Freixas and Rochet's (2008) extension of the Klein-Monti model to Cournot oligopoly. The original monopolistic model features a single bank facing an upward-sloping demand for deposits and a downward-sloping demand for loans (as developed by Klein (1971) and Monti (1972)).

To shed light on the impact of systematic bailout guarantees on tacit coordination and consumer

⁹Keeley (1990) was the first one to find a positive empirical relationship between more competition and more risktaking but later studies came to mixed or even opposite results. The earlier theoretical literature mostly gave rationales for Keeley's findings but also discussed why the opposite may be the case (most prominently Boyd and De Nicoló (2005)). For a theoretical discussion see Allen and Gale (2004). A more recent extensive review is given by Vives (2010).

¹⁰Perotti and Suarez (2002) investigate the impact of competition on banks' portfolio risk choices. In particular, they examine the relationship between the optimal portfolio risk and banking regulation (merger policy and market entry regulation) in an oligopoly context. The main mechanism in their model is the strategic substitutability between portfolio decisions of duopolistic banks. In particular, a given duopolist has an incentive to invest in the prudent asset if the competitor chooses a risky strategy (since she can expect large monopoly rents if the competitor fails).

welfare, our model makes some simplifications with respect to Freixas and Rochet (2008). In our model, the banking industry is characterised by a duopoly competing in the deposit market over an infinite horizon. We consider discrete time. Production (management) costs are normalised to *nil*. Banks simultaneously set interest rates r_1 and r_2 , where $r_1, r_2 > 0$. The (linear) demand function is given by:

$$Q(r_1, r_2) = \min\left\{\overline{Q}, \max\left\{r_1, r_2\right\}\right\},\tag{1}$$

where $\overline{Q} > 0$ is an upper bound on the demand. There is a single asset (project) in which a bank invests its funds. The return to the asset is stochastic. It is subject to the following *idiosyncratic* shock: it yields net return R_H (with probability p) and R_L (with probability 1 - p).¹¹ We assume that $R_H < \overline{Q}$ (this condition ensures that the upper bound on the demand never binds, which simplifies the analysis without qualitatively affecting our main results). For simplicity, and without loss of generality, we normalise R_L to -1. This means that all funds are lost in the presence of a negative shock and nothing is returned to depositors.

Banks have discount factor $0 < \delta < 1$ and the time line of our game, for each period $t \in [1, \infty)$, is given in Figure 1. Discount factors can be justified by a positive market interest rate that discounts future payoffs or by a time preference for early payments.¹²

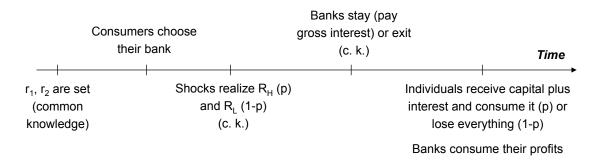
Every period, bank i = 1, 2 maximises profits $((R_i - r_i) * Q(r_i, r_j))$ by choosing r_i , taking into account the possibility of tacitly coordinating behaviour for high enough discount factors (as in Stigler (1964)).¹³ We assume that the market (deposits and profits) is equally shared by the banks when they set the same interest rate. Importantly, when a bank receives a negative shock (R_L) , it is forced out of the market (as in Perotti and Suarez (2002)). It goes bankrupt because it cannot repay depositors and its authorisation to operate is not renewed. We make the following assumption:

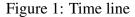
¹¹In another industry one could argue that firms can be hit with a certain probability in each period by a cost shock or a shock on their production technology that forces them to leave the market.

¹²In industrial economics discount factors over infinite-horizon games are often interpreted as the probability that the game will actually be played in a given period, so as to implicitly relax the infinite-horizon interpretation. Note that this is different from the adverse shocks that we introduce (with probability 1 - p) as these are *idiosyncratic*.

¹³In general the game has multiple equilibria but we restrict ourselves to the best equilibrium in terms of profit maximisation, i.e. banks coordinate their behaviour for sufficiently high values of δ and both charge the monopoly interest rate.

At each time t:





Condition 1 $R_H > 4\frac{1-p}{p}$.

This condition is necessary to ensure positive levels of consumer welfare.¹⁴ Banks will set interest rates only taking the good state of the world (R_H) into account. Let us adopt the superscript M for monopoly (or coordination) and C for competition, and denote profits by π . If a bank is alone in the market, profit maximisation leads to $r^M = R_H/2$, $Q(r^M) = R_H/2$ and $\pi^M = (R_H/2)^2$. Competition, by contrast, leads to $r^C = R_H$, and $Q(r^C) = R_H$ and $\pi^C = 0$. Let us define $W^M = \frac{1}{2} (R_H/2)^2$ as the consumer surplus (or welfare) at the monopoly price level and $W^C = R_H^2/2$ as the consumer surplus under competition.

Another element of our model is a national deposit insurance scheme (NDIS), covering 100% of deposits. That is, when a bank goes bankrupt, depositors are returned their initial investments in full (but without interest). The NDIS is funded by flat-rate taxes. We use the subscript "C" for coordination and "NC" for "no coordination". The *ex post* loss that has to be covered by the insurance scheme is: $\Phi_{C1} = -R_H/4$ whenever one duopolist bank (which was tacitly coordinating with the other bank) fails; $\Phi_{C2} = -R_H/2$ whenever a monopolist bank fails or both banks in a duopoly with tacit coordination fail; $\Phi_{NC1} = -R_H/2$ whenever banks compete and one receives a

¹⁴Under reasonable parameter assumptions we have $R_H > 4\frac{(1-p)}{p}$, e.g. for p = 0.9 and $R_H = 0.6$ we have $0.6 > 0.\overline{4}$ (recall $R_L = -1$, so $R_H = 0.6$ is not particularly high).

negative shock; $\Phi_{NC2} = -R_H$ whenever banks compete and both receive a negative shock.

We assume the existence of a NDIS for three reasons. First, it reflects common practice in the banking sector across countries. Second, it enables us to isolate the effect of systematic bailout guarantees on collective competitive behaviour when we compare consumer welfare under a regime of systematic bailouts to that under a regime of no systematic bailouts (that is, we can focus on the welfare effects due to different levels of interest rates arising from different competitive conditions, as opposed to whether depositors get their initial investments back). This follows from the fact that depositors get their deposits fully refunded under both regimes whenever a bank fails, while the financing of the scheme is done by a non-distortionary tax in both regimes. Third, introducing NDIS (which adds and substracts the same amount from a welfare perspective) makes our model readily comparable to applications to other industries where the failure of a firm does not cause an immediate loss in wealth to its customers.

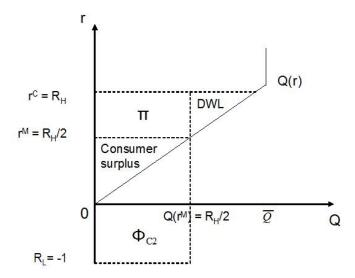


Figure 2: A simple model of demand for deposits

Figure 2 summarises, graphically, the above discussion. Notice that as the demand schedule is upward-sloping, the various areas in the graph (profit π , consumer surplus and deadweight loss, or DWL) are inverted (horizontally) with respect to a traditional diagrammatic analysis of linear demands. For simplicity, we have only depicted the potential loss from bankruptcy (Φ_{C2}) in the

case of monopoly.¹⁵

In our model, systematic bailout guarantees (which are financed through lump-sum taxes) operate as follows. First, the Government renews the bank's authorisation to operate even when the bank has gone bankrupt. Second, the Government incurs a sunk cost γ per bailout. We do not explicitly model how this cost arises but it could be justified, for instance, as the cost of resources devoted by the financial regulator to examine the books of a failing bank and facilitate its rescue. In a non-banking industry this cost could arise through restructuring. Notice that we do not impose any assumption on γ . Instead, in Section 4.2, we determine upper bounds on its value such that a systematic bailout policy is welfare-enhancing to consumers.¹⁶

Policy-makers may want to commit to a "one-time-last-time" approach to bailouts or rescue (or restructuring) aid. But in practice there have been several exceptions to this rule, most notably during the financial crisis.¹⁷ Moreover, in the financial industry policy-makers often fear potentially strong negative externalities in the short-run (contagion effects, adverse impact on the real economy) if they do not grant bailouts to an insolvent (or illiquid) bank. For this reason policy-makers consider bailouts as being necessary *ex post*.¹⁸ Consequently banks that are highly interconnected or "too-big-to-fail" can expect to be bailed out because policy-makers face a time-inconsistency problem. They can hardly make a credible commitment not to bail banks out. We therefore think that our approximation of a systematic bailout regime is adequate for this type of implicit or explicit guarantees in the financial sector.¹⁹ However, it can be argued that systemic bailout guarantees are

¹⁵Notice the analogy to a model of duopolistic competition in a non-banking industry with a downward-sloping demand curve (see also Section 5.3 for a detailed discussion of the applicability to other industries).

¹⁶As noted earlier, the assumption of a 100% deposit insurance allows us to isolate the effect of systematic bailout guarantees. In practice, typically less than 100% of deposits are insured. Nevertheless, we rarely observe any losses by unsecured creditors of banks. In other words, bailouts are the norm and bail-ins are the exception. Hence, unsecured creditors enjoy an implicit insurance provided by systematic bailout guarantees. In this vein, we interpret systematic bailout guarantees in our model not as a pure rescue of a failing bank, but as a genuine bailout.

¹⁷See for instance European Commission (2009).

¹⁸See also Gale and Vives (2002) and Lyons (2009) for a discussion of this issue.

¹⁹The existence of implicit guarantees is of course hard to prove empirically. Nevertheless there is some indirect evidence. For example, rating agencies publish "external support" ratings which reflect their expectations on the likelihood of a bailout. See Gropp et al. (2011) for a paper that uses this data to estimate how bank risk-taking behaviour is affected by the presence of a guarantee.

also present in other industries such as the car industry or the airline sectors.

Throughout the paper we focus on the minimal discount factor for which coordination can be sustained and assume that under coordination banks maximise joint profits and share them equally, i.e. banks set the monopoly interest rate. However, we acknowledge that other equilibria (including the competitive equilibrium) always exist. Furthermore, we posit a regime under tacit coordination in which firms adopt a simple trigger strategy by setting the profit-maximising interest rate as long as no competitor deviates and reverting to the competitive interest rate (forever) as soon as one bank has defected from the (tacitly) coordinated strategy. In Section 5 we show that our key insight is robust to a relaxation of this assumption.

4 Results

In this section we first demonstrate that the introduction of systematic bailout guarantees decreases the minimal discount factor for which tacit coordination is viable. This implies that there is a range of values of the discount factor for which the implementation of systematic bailout guarantees can cause a change from a competitive outcome to one with tacit coordination. Second, we examine the welfare implications of this result. We demonstrate that for such range of values of the discount factor, systematic bailout guarantees, by generating tacit coordination, can thus lower consumer welfare as long as the probability of an adverse shock (1 - p) is not too high, while they have a positive effect for all other values of the discount factor if the intrinsic cost of bailouts (γ) is not too high.

4.1 Systematic bailout guarantees and incentive to coordinate

The first step is to derive the critical discount factors above which tacit coordination is sustainable under each policy regime.

In the absence of systematic bailout guarantees, the incentive compatibility constraint (ICC)

for tacit coordination - which we fully derive in A.1 - is as follows:²⁰

Present value of expected profits under coordination

$$\sum_{t=1}^{\infty} \delta^{t-1} \left(p^{2t-1} \frac{\pi^{M}}{2} + p^{t} (1-p^{t-1}) \pi^{M} \right)$$

$$\geq \underbrace{p \pi^{M}}_{\text{Expected instantaneous profit from deviating}} + \underbrace{\sum_{t=2}^{\infty} \delta^{t-1} \left(p^{2t-1} \pi^{C} + p^{t} (1-p^{t-1}) \pi^{M} \right)}_{\text{Expected instantaneous profit from deviating}}$$

$$(2)$$

Present value of expected profit under punishment

From here onwards, we use the superscripts "NB" for "no bailouts" and "B" for "bailouts". Noting that $\pi^C = 0$, tacit coordination can be sustained for all $\delta \ge \delta^{NB} = \frac{1}{2p^2}$. Where $\delta^{NB} \le 1$ requires $p \ge \underline{p} = \frac{1}{\sqrt{2}}$.

In the presence of systematic bailout guarantees, by contrast, a bank that has encountered a negative shock is bailed out at no cost to it. There is no profit (nor loss) in the period of failure. Noting once again that the competitive profit is zero ($\pi^C = 0$) every period, the relevant ICC reads:

$$\sum_{t=1}^{\infty} \delta^{t-1} \left(p \frac{\pi^M}{2} + (1-p) * 0 \right) \ge p \pi^M + \sum_{t=2}^{\infty} \delta^{t-1} (p \pi^C + (1-p) * 0).$$
(3)

That is, tacit coordination can be sustained for all $\delta \ge \delta^B = \frac{1}{2}$. This is the traditional result obtained in a supergame where symmetric duopolists engage in price competition. The only difference is that both the profit from coordinated behaviour and the deviation profit have to be scaled by the probability *p* of receiving a positive shock.

Proposition 1 Systematic bailout guarantees and incentive to coordinate

In the presence of idiosyncratic shocks, a policy of systematic bailout guarantees that keeps banks (firms) in business after a shock facilitates tacit coordination; that is, tacit coordination can be sustained for lower values of discount factors.

²⁰Absent systematic bailout guarantees, the profits under tacit coordination need to embed the probability that a bank becomes a monopolist at some point over an infinite horizon (whenever its competitor receives a negative shock) as well as the probability that such bank itself goes bankrupt at some point. The profits in the period of deviation also need to account for the probability that the deviating bank itself goes bankrupt in that period, since the shock occurs after market conduct is chosen. Likewise, punishment profits need to account for the possibility that the deviating bank will actually be a monopolist for some time, as well as the possibility that the deviating firm goes out of business.

Proof. Note simply that $\frac{1}{2} = \delta^B < \delta^{NB} = \frac{1}{2p^2}, \forall p < 1.$

Figure 3 provides a graphical representation of this result. When banks place little value on the future (left half of the chart) tacit coordination cannot be sustained, regardless of whether there systematic bailout guarantees. When banks care much about the future for a given likelihood of a positive shock ($\delta \ge \delta^{NB}$, i.e. the area at the top-right corner) tacit coordination can be sustained in either regime. Finally, for intermediate values of the discount factor ($\frac{1}{2} \le \delta < \delta^{NB}$, i.e. the bottom-right area) only the competitive outcome is sustainable in the absence of a systematic bailout policy, while tacit coordination is made possible by a systematic bailout policy.

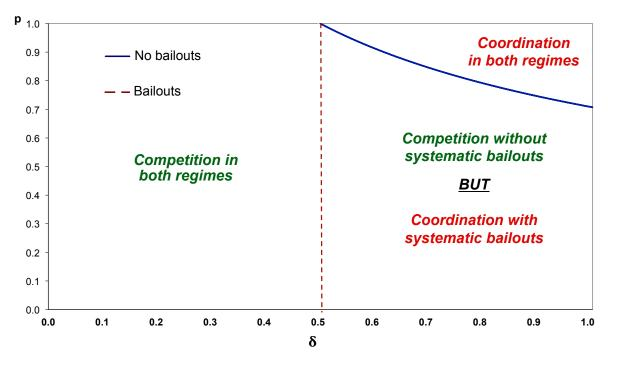


Figure 3: Probability of positive shock and critical discount factor

The intuition for the mechanism at work in the bottom-right area (i.e. the reason for the change in the critical discount factor between the two regimes) is straightforward. In our model, a systematic bailout regime has two main effects on a bank (or firm), both working in the same direction. First, such a policy increases the present value of future profits under coordination. Banks know they will receive a share of monopoly profits forever: it can no longer be the case that they "miss out" because an adverse shock sends them out of business. Second, absent a systematic bailout regime a bank may have an incentive to deviate from the coordinated strategy in order to raise short-term profits in the hope that its competitor will (exogenously) go bankrupt and thus be unable to punish the deviant bank in future periods. But such an incentive would no longer exist in a regime where failing banks are systematically bailed out. Both effects make coordination more attractive than competition for banks (firms), all else equal.

4.2 Welfare impact of systematic bailout guarantees

In this section we perform a comparison of consumer welfare levels under the two regimes considered (systematic bailout guarantees and no systematic bailout guarantees).²¹ First, in Section 4.2.1, we compute the consumer welfare levels absent a systematic bailout guarantee (with and without coordination). Second, in Section 4.2.2, we do likewise, but in the presence of a systematic bailout regime. Third, in Section 4.2.3, we present our findings in Proposition 2 and provide a discussion.

Our key result is straightforward: if the introduction of a bailout regime does not make an industry switch from a competitive outcome to a coordinated one (either because the discount factor was 'too low', so it remains competitive, or because it was 'too high', so there was already coordinated behaviour), such a policy enhances consumer welfare, provided the exogenous bailout costs are not too high. This is because consumers (depositors) will benefit from the continued existence of the industry (as opposed to the banks going bankrupt, at some point). By contrast, for the intermediate range of discount factors identified in the previous section, whereby a systematic bailout regime triggers the incentive for competitive banks to coordinate, such a policy is detrimental for welfare as long as the probability of a negative shock is not too high.

In this section we focus on *consumer welfare*, as opposed to total welfare. We do so because consumer welfare is the standard typically used by competition authorities in their investigations and in policy-making. Furthermore, in a context with tacit coordination it may be controversial, from a public policy perspective, to consider the super-normal profits earned as part of a welfare measure. In an extension in Section 5.3, we show that while our intuition was applied to a banking

²¹In Spector (2009; section 7.4.3) there was also a brief, informal, recognition of the trade-off between benefits consumers may derive from the continuation of a firm's business and the need to raise tax revenues, as part of an assessment of the welfare implications of rescue or restructuring aid.

model, it holds in fact for a much more general industry setting with a downward-sloping demand curve. As part of that extension, we also show that a policy that guarantees systematic bailouts is also detrimental for total welfare as long as the probability of a negative shock is not too high.

4.2.1 No systematic bailout guarantees

Under coordination ($\delta \ge \frac{1}{2p^2}$): consumer welfare needs to be computed as the weighted average of consumer welfare levels under different scenarios (e.g. duopolistic coordination and monopoly, considering all the possible combinations of events, i.e. positive and negative shocks), where the weights are the probability under which each scenario occurs. We provide a full derivation in Appendix A.2. Present discounted (expected) consumer welfare (under a high enough discount factor to sustain tacit coordination) in the absence of bailout guarantees is given by:

$$E(W_C^{NB}) = \frac{R_H\left((1-p) - \frac{p}{4}R_H\right)}{2\left(1 - \delta p^2\right)} + \frac{R_H\left(\frac{p}{2}R_H - 2(1-p)\right)}{2\left(1 - \delta p\right)},\tag{4}$$

where subscript "C" stands for "coordination". Note that Condition 1 ensures positive consumer levels.²²

Under no coordination ($\delta < \frac{1}{2p^2}$): in this case, due to the lower discount factor, there is no tacit coordination by construction and there can only be either a monopoly (if the competitor has received a negative shock) or a competitive duopoly. In either case, one needs to account for the possibility that positive or negative shocks have occurred. The present discounted (expected) consumer welfare in the absence of bailouts, under a low enough discount factor to guarantee competition,²³ is given as:²⁴

$$E(W_{NC}^{NB}) = \frac{p(R_H)^2}{4(1-\delta p^2)} + \frac{R_H \left(\frac{p}{2}R_H - 2(1-p)\right)}{2(1-\delta p)},$$
(5)

where subscript "NC" stands for "no coordination".

²²To see this notice that the terms in brackets are negative since $R_H > 4\frac{(1-p)}{p}$. Further $\frac{R_H/2}{1-\delta p^2} < \frac{R_H/2}{1-\delta p}$ whenever p < 1. Eventually for expected welfare to be positive we need to have $\frac{R_H/2}{1-\delta p^2}[(1-p)-\frac{p}{4}R_H] > -\frac{R_H/2}{1-\delta p}[\frac{p}{2}R_H-2(1-p)]$, which holds since $1 - \delta p < 2(1-\delta p^2)$.

²³Of course competition takes place so long as both banks are in business. If only one remains in business, it is assumed to behave monopolistically until it is hit by a negative shock and thus forced out of the market.

²⁴See Appendix A.2 for the derivation. Again, Condition 1 ensures positive consumer welfare levels.

4.2.2 Systematic bailout guarantees

We proceed in the same fashion as in Section 4.2.1. However, here, banks never exit from the market, as they are bailed out whenever they are hit by a negative shock. When consumers' deposits are lost due to the negative shocks, the Government refunds them the original capital, as well as incurring the bailout costs γ . To close the model, we compute the total expected stream of bailout costs and set up a corresponding lump-sum tax (which includes the financing of both the NDIS and the direct bailout costs γ) on consumers, thus reducing their welfare.

Under coordination ($\delta \ge \frac{1}{2}$): in the presence of systematic bailout guarantees, the present discounted (expected) consumer welfare under a high enough discount factor to sustain tacit coordination is:

$$E(W_C^B) = \frac{R_H \left(\frac{p}{4} R_H - (1-p)\right)}{2(1-\delta)} - \frac{2(1-p)\gamma}{1-\delta}.$$
(6)

Under no coordination ($\delta < \frac{1}{2}$): in the presence of bailouts, the present discounted (expected) consumer welfare under a discount factor low enough to guarantee competition is:

$$E(W_{NC}^{B}) = \frac{R_{H}(pR_{H} - (1-p))}{2(1-\delta)} - \frac{2(1-p)\gamma}{1-\delta}.$$
(7)

4.2.3 Welfare results and discussion

Proposition 2 summarises the results on the welfare effects of systematic bailout guarantees.

Proposition 2 Systematic bailout guarantees and consumer welfare

(i) In the range of discount factors such that there is competition in absence of systematic bailout guarantees but tacit coordination with systematic bailout guarantees, such a policy reduces present discounted (expected) consumer welfare if the probability of a positive shock is sufficiently high $(p \ge \frac{2}{\sqrt{7}})$. That is, $E(W_C^B) < E(W_{NC}^{NB})$, $\forall \frac{1}{2} \le \delta < \frac{1}{2p^2}$. This is true even in the absence of direct bailout costs.

(ii) In an environment where duopolistic banks (firms) compete regardless of whether there are systematic bailout guarantees ($\delta < \frac{1}{2}$), such a policy reduces present discounted (expected) consumer welfare if and only if the direct costs of bailing out a bank (firm) exceed $\hat{\gamma}_{c}$.

(iii) In an environment where duopolistic banks (firms) can sustain tacit coordination regardless of whether there are systematic bailout guarantees ($\delta \ge \frac{1}{2p^2}$), such a policy reduces present discounted (expected) consumer welfare if and only if the direct costs of bailing out a bank (firm) exceed $\hat{\gamma}_{NC}$.

Proof. The proof of (i) is in Appendix A.4. To see why (ii) and (iii) hold, we compute the upper limits on γ such that the present discounted (expected) consumer welfare under systematic bailout guarantees is larger than under no systematic bailout guarantees, in the cases where public intervention does not affect the competitive state of the industry. Call $\hat{\gamma}_{NC}$ this limit value of γ for the case of no coordination in both policy regimes, i.e. for $\delta < \frac{1}{2}$:

$$E(W^B_{NC}) \ge E(W^{NB}_{NC}) \iff$$

$$\gamma \leq \widehat{\gamma}_{NC} = \frac{1-\delta}{2(1-p)} \left(\frac{R_H \left(pR_H - 2(1-p) \right)}{2(1-\delta)} - E(W_{NC}^{NB}) \right)$$
(8)

In Appendix A.3 we show that $\hat{\gamma}_{NC} \ge 0$. Next we compute the upper limit $\hat{\gamma}_C$ corresponding to the case of coordination in both regimes, i.e. for $\delta \ge \frac{1}{2p^2}$:

$$E(W_C^B) \ge E(W_C^{NB}) \iff$$

$$\gamma \leq \widehat{\gamma}_C = \frac{1 - \delta}{2(1 - p)} \left(\frac{R_H \left(\frac{p}{4} R_H - (1 - p) \right)}{2(1 - \delta)} - E(W_C^{NB}) \right)$$
(9)

Again we show in Appendix A.3 that $\hat{\gamma}_C \ge 0$.

Proposition 2 introduces a simple dichotomy between two scenarios that summarises the effect of systematic bailout guarantees on consumer welfare. In one scenario (capturing both cases ii) and iii) above), systematic bailout guarantees do not influence the competitive state of the industry, and are therefore welfare-improving as long as their intrinsic cost is not too large. Indeed, in such a case, the only effect of systematic bailout guarantees is to preserve the very existence of the market, which is beneficial to both firms and consumers. In the other scenario (case i)), where systematic bailout guarantees affect the competitive state of the industry by triggering coordination, we find that its overall effect is guaranteed to be negative if the probability of a positive shock is sufficiently high. A sufficient is given by $p \ge \frac{2}{\sqrt{7}} \approx 0.76 > \underline{p} \approx 0.71.^{25}$ This means that in such a scenario, the adverse coordination-facilitating effect of bailouts dominates its beneficial market-preserving effect. The dominance of the first force over the second force does not appear *a priori* self evident. We attribute this feature to the fact that this scenario corresponds to relatively low values of the discount factor. For such values of the discount factor and as long as the probability of failures 1 - p is not too high, the adverse price effect of coordination thus dominates the long-run positive benefits related to the preservation of the market.

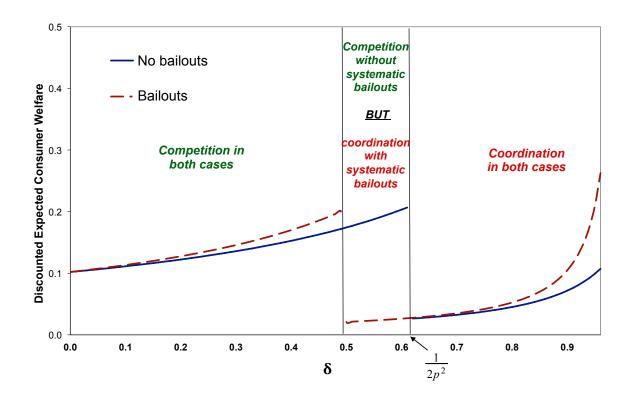


Figure 4: Effect of a systematic bailout policy on consumer welfare, by discount factor

²⁵ The sufficient condition, though more demanding than needed, is not very restrictive as it allows for relatively high failure probabilities due to a negative shock. Interestingly, such a sufficient condition is not necessary when we transpose the banking industry to an industry with a downward-sloping demand curve and establish the corresponding welfare results in Section 5.3.

Figure 4 presents our main welfare result graphically (for simplicity, it abstracts from the cost γ of bailing out a bank). The horizontal axis corresponds to the discount factor δ and the vertical axis measures present discounted (expected) consumer welfare. Three relevant regions can be identified. In the left region ($\delta < \frac{1}{2}$) banks compete with each other regardless of whether there are systematic bailout guarantees. In the right region ($\delta \geq \frac{1}{2p^2}$) tacit coordination can be sustained in either regime. However, in the central region, tacit coordination can *only* be sustained in the presence of systematic bailout guarantees. In the left and right regions, systematic bailout guarantees *can* be consumer welfare-enhancing and this depends on whether the vertical distance between the broken and the solid line (for any given discount factor) exceeds the (expected tax bill due to the) direct costs of bailing out banks γ . In the central region, by contrast, systematic bailout guarantees *decrease* consumer welfare.

5 Discussion and robustness

Our main insights are robust to several important model variations. In Section 5.1 we demonstrate that the intermediate range of discount factors underlying the results in Proposition 1 and 2 increases for important modifications of the model (modified trigger strategies and interest rate under coordination). Next, Section 5.2 analyses the robustness of the intermediate range of discount factors to several other variations of the model, showing that the range continues to exist (though it may decrease). Finally, in Section 5.3, we jointly demonstrate the applicability of our model to a more general industry setting with a downward-sloping demand curve, as well as the robustness of our key insight when considering total welfare instead of consumer welfare by revisiting the results of Proposition 2.

5.1 Model variations where the intermediate range of discount factors increases

The intermediate range of discount factors where our result arises is expanded in the case of two variations of our model: when considering trigger strategies with a finite punishment phase of $T \ge 1$ periods and when relaxing the assumption that the interest rate under tacit coordination is set at the monopolistic level. Proposition 3 summarises such findings.

Proposition 3 Robustness of the existence of a range of discount factors under which a systematic bailout regime generates an incentive to coordinate

The intermediate range of discount factors expands when: (i) the length $T \ge 1$ of the punishment phase is reduced:

$$\frac{d(\delta^{NB}(T) - \delta^B(T))}{dT} < 0, \tag{10}$$

or when (ii) the interest rate on deposits under tacit coordination is higher than the monopoly interest rate, i.e. $r = r^M + \varepsilon$ where $\varepsilon \in (0, \sqrt{(2p^2 - 1)(\frac{R_H}{2})^2})$:

$$\frac{d(\delta^{NB}(\varepsilon) - \delta^{B}(\varepsilon))}{d\varepsilon} > 0.$$
(11)

Proof. See Appendix Section A.5.

Intuitively, coordination is harder to sustain when considering different trigger strategies where the punishment phase is not infinite, but lasts for $T \ge 1$ periods. As a result, the critical discount factor increases under both regimes. However, δ^{NB} increases by more than δ^{B} and, hence, the intermediate range of discount factors where our qualitative result persists increases. Instead, a relaxation of the assumption that the interest rate under tacit coordination is equal to the monopolistic rate leads to a reduction of the present value of expected profits under coordination and makes coordination harder to sustain. Again, the intermediate range of discount factors for which our result arises increases (the upper bound on ε merely ensures that $\delta^{NB}(\varepsilon) < 1$).

5.2 Robustness of the existence of the intermediate range of discount factors

In what follows, we consider three variations of our model and prove that while the precise range of intermediate discount factors $[\delta^B, \delta^{NB}]$ decreases, it is never an empty set. Our qualitative result thus survives.

First, consider a variant of the model where the profit from coordinated behaviour is asymmetrically shared. In this scenario coordination is only sustainable if also the firm with the lower profit share from coordinated behaviour does not have an incentive to deviate. Let $f \leq \frac{1}{2}$ be the fraction of profits from coordinated behaviour going to the firm with the lower profit share, then

 $\delta^B = f < \delta^{NB} = \frac{f}{p^2}$. If *f* decreases (firms become more asymmetric) and the intermediate range of discount factors decreases:

$$\frac{d(\delta^{NB}(f) - \delta^B(f))}{df} > 0.$$
(12)

Second, consider a variant of the model where bailouts are stochastic. Also here our qualitative results stay the same. Only the range of discount factors where our result arises decreases, because the regime with bailouts becomes more similar to the regime without bailouts. Suppose that banks are bailed out with probability $0 \le q \le 1$ conditional on failing. Then $\delta^B(q) = \frac{1}{2(p+(1-p)q)^2} \in [\delta^B, \delta^{NB}]$ and:

$$\frac{d\delta^B(q)}{dq} < 0. \tag{13}$$

See Appendix Section A.6 for the derivations.

Third, consider relaxing the assumption that bailouts are unconditional. In particular, assume that the bailout cost has to be financed by firms who have to pay a fixed proportion of their future profits in order to be eligible for a bailout. This leads to a reduction of the expected profits under coordination, while expected profits in the punishment phase stay unaltered (assuming that firms with zero profits cannot be taxed).²⁶ As a result, with bailouts, coordination is now harder to sustain than before (i.e. δ^B increases). Still, as long as the bailout cost γ is not too high our key insight prevails. Interestingly, bailout guarantees can be re-interpreted as a market-based insurance mechanism. In other words, firms may find it profitable to create an insurance fund that supports ailing firms as long as the bailout costs are not too high. Our paper suggests that such endogenous insurance arrangements can facilitate coordination.

5.3 Applicability to other industries and total welfare standard

In this section we simultaneously discuss two results. First, we demonstrate the applicability of our model to a more general industry setting with a downward-sloping demand curve. Second, we show the robustness of our key insight when considering total welfare instead of consumer welfare

²⁶We are aware that such a policy rule could not work in practice or at least should not be interpreted literally. If a policy-maker believed in this framework, knew the model parameters and observed payment of the tax, she would deduce that firms have been coordinating their behaviour.

in the more general industry setting.

In Section 3, we argued that the mechanism we describe can readily be transposed to other industries where systematic Government intervention is prevalent. In a non-banking industry the idiosyncratic shocks to firms could be negative shocks to their production technology that force them to leave the market. A few differences arise with respect to the banking setup. First, the computations are slightly altered because a non-financial firm can gain the full market share in the period where the rival fails.²⁷ Second, the welfare levels associated with some of the events differ because of the absence of immediate losses in wealth to consumers after a failure of a non-financial firm.

We discuss the following general industry setting. Consider a non-banking industry with a duopoly, idiosyncratic shocks, zero marginal costs and a linear downward-sloping demand that is the equivalent of Figure 2 (i.e. rotate the demand curve in Figure 2 by 90 degrees anti-clockwise, swap the DWL and the consumer surplus areas, set the intercept to $\overline{Q} = R_H$, and replace r with p, $r^C = R_H$ with $p^C = 0$, and $r^M = R_H/2$ with $p^M = R_H/2$). The result of Proposition 1 is unaltered. However, the result of Proposition 2 is modified. In particular, for the non-banking industry case (i) of Proposition 2 changes. Let TW denote total welfare and define $\underline{p}' = \sqrt{3/5} \approx 0.77$ and $p'' \approx 0.87$.

Proposition 4 Systematic bailout guarantees in a non-banking industry and total welfare

In the intermediate range of discount factors, systematic bailout guarantees reduce:

(a) present discounted (expected) consumer welfare if the probability of a positive shock is sufficiently high $(p \ge \underline{p'})$. That is, $E(W_C^B) < E(W_{NC}^{NB}), \forall \frac{1}{2} \le \delta < \frac{1}{2p^2}$.

(b) present discounted (expected) total welfare if the probability of a positive shock is sufficiently high $(p \ge \underline{p}'')$. That is, $E(TW_C^B) < E(TW_{NC}^{NB}), \forall \frac{1}{2} \le \delta < \frac{1}{2p^2}$.

This is true even in the absence of direct bailout costs.

Proof. The proof is in Appendix Section A.7.

²⁷This was not possible in the banking industry, where the deposits are collected at the beginning of the period.

Intuitively, we need that the probability of failure, 1 - p, is not too high. Otherwise, the adverse coordination-facilitating effect of bailouts is dominated by its beneficial market-preserving effect. Different to our main analysis in Section 4, the market-preserving effect is stronger in the total welfare analysis. Now the market-preserving effect shows up not only as preserving future consumer surplus, but also as preserving future producer surplus in the event of negative shocks to both firms. Hence, the sufficient condition on the lower bound for the probability of a positive shock is more restrictive when considering total welfare.

6 Conclusion

The literature on Government subsidies and the related policy debate have typically focused on the adverse efficiency effects of such policies (misallocation of resources, moral hazard) and on countervailing arguments typically (though not exclusively) based on social policy.

This paper has developed a simple infinite-horizon model that sheds light on a result that to our knowledge had not been identified before: a Government policy aimed at systematically bailing out firms in the presence of negative idiosyncratic shocks facilitates (tacit) coordination. This is because expected future profits from coordination increase (since firms are guaranteed to be in business in future periods); and because the guaranteed presence of competitors in the next periods makes the (expected) punishment phase harsher than in an environment where competitors may exit the market due to an exogenous shock (which would leave the deviant firm unpunished).

Examining the implications of this result on the welfare effects of systematic bailout guarantees, our main result is the identification of a range of discount factors for which a systematic bailout policy is coordination-facilitating. In this range coordination resulting from a systematic bailout policy is always detrimental for welfare. In the real world, though, this link would need to be examined empirically and regulators, policy-makers and courts would have to assess this on a case-by-case basis.

As shown in our Discussion section, the main mechanism can be generalised in several ways and is robust to a number of alternative assumptions about the industry environment and the Government policy chosen. This paper can set the stage for interesting extensions. One possible direction is to devise more complex bailout policies (e.g. with repayments or limited to the last failing firm) or to consider a more complex competitive setup (e.g. introducing asymmetries or a richer menu of contracts). Another possible extension would be to embed a genuine banking model within our framework. For instance one could endogenise portfolio choice and model an interbank (wholesale) market. Or one could examine whether the traditional result that bailout guarantees typically induce banks to take excessive risk would still hold in an environment where excessive risk-taking may be mitigated by coordinated behaviour (since higher profits may reduce moral hazard).

A Appendix

A.1 Derivation of the critical discount factors

A.1.1 No systematic bailout guarantees

We start by deriving the expected profit from coordinated behaviour (LHS of the ICC). In each period *t*, a bank gets profits from coordinated behaviour $\delta^t \frac{\pi^M}{2}$ with probability $p_1(t)$; monopoly profits $\delta^t \pi^M$ with probability $p_2(t)$; and 0 with probability $p_3(t)$. The respective probabilities can be written as follows:²⁸

$$p_{1}(t) = p^{t}(p^{t-1}) = p^{2t-1}$$

$$p_{2}(t) = p^{t} \left[(1-p) + p(1-p) + p^{2}(1-p) + \dots + p^{t-2}(1-p) \right] = p^{t}(1-p)\frac{1-p^{t-1}}{1-p} = p^{t}(1-p^{t-1})$$

$$p_{3}(t) = 1-p^{2t-1}-p^{t}(1-p^{t-1}) = 1-p^{t}.$$

This yields:

$$LHS = \sum_{t=1}^{\infty} \delta^{t-1} \left(p^{2t-1} \frac{\pi^{M}}{2} + p^{t} (1-p^{t-1}) \pi^{M} \right)$$

= $\left(\frac{p}{2(1-\delta p^{2})} + \frac{p}{1-\delta p} - \frac{p}{1-\delta p^{2}} \right) \pi^{M} = \left(\frac{p}{1-\delta p} - \frac{p}{2(1-\delta p^{2})} \right) \pi^{M}.$

Next, we turn to the right-hand side of ICC, i.e. the immediate deviation profit (obtained with probability *p* since the shock occurs after the interest rate decision) plus the expected punishment stream from the following period onwards. The former profit is simply $p\pi^M$. As for the latter, there are four possible events at each time $t \ge 2$:

- 1. Both banks are in the market at the beginning of the period and the deviating bank has a positive shock in that period: $p_4(t) = p^{2(t-1)} * p$.
- 2. Both banks are in the market at the beginning of the period and the deviating bank has a negative shock in that period: $p_5(t) = p^{2(t-1)} * (1-p)$.

²⁸Notably the probability of the competitor being in the market in period *t* can be computed as p^{t-1} . The fact that the competitor might have to leave the market in period *t* does not affect the profits of the other bank in period *t*.

- 3. The deviating bank will be in the market at time $t \ge 2$ and earn monopoly profit alone: $p_6(t) = p^t \left[(1-p) + p(1-p) + p^2(1-p) + ... + p^{t-2}(1-p) \right] = p^t (1-p) \frac{1-p^{t-1}}{1-p} = p^t \frac{1-p^{t-1}}{1-p} \frac{1-p^{t-1}}{1-p} = p^t \frac{1-p^{t-1}}{1-p} \frac{1-p^{t-1}}{1-p} = p^t \frac{1-p^{t-1}}{1-p} \frac{1-p^{t-1}}{$
- 4. The deviating bank will not be in the market: $p_7(t) = 1 p^{2(t-1)} p^t(1-p^{t-1})$.

However, it is only $p_6(t)$ that is associated with a non-zero payoff $(p_4(t) \text{ and } p_5(t) \text{ are associated with } \pi^C = 0 \text{ and } p_7(t) \text{ to previous exit}$. Thus, adding over *t*:

$$RHS = p\pi^{M} + \sum_{t=2}^{\infty} \delta^{t-1} p^{t} (1-p^{t-1}) \pi^{M} = p\pi^{M} + \frac{\delta p^{2}}{1-\delta p} \pi^{M} - \frac{\delta p^{3}}{1-\delta p^{2}} \pi^{M}.$$

Constructing the overall ICC by comparing LHS against RHS (i.e. (2)), solving for δ and noticing that π^M falls through, one gets that tacit coordination is sustainable if:

$$\underbrace{\left(\frac{1}{1-\delta p}-\frac{1}{2(1-\delta p^2)}\right)p\pi^{M}}_{\text{expected profit of coordination}} \geq \underbrace{\left(1+\frac{\delta p}{1-\delta p}-\frac{\delta p^2}{1-\delta p^2}\right)p\pi^{M}}_{\text{expected profit of deviation}}$$

$$i.e. \ \delta \geq \frac{1}{2p^2}.$$

A.1.2 Systematic bailout guarantees

With systematic bailout guarantees a bank that has received a negative shock is rescued and allowed to operate in the following period. There is no profit (nor actual loss) in the period of failure. Setting up the ICC and solving for the critical discount factor, we obtain the traditional supergame result in a symmetric price-setting duopoly. Coordination is sustainable if:

$$\underbrace{p\sum_{t=1} \delta^{t-1} \frac{\pi^{M}}{2} + (1-p)\sum_{t=1} \delta^{t-1} * 0}_{\text{expected profit of coordination}} \geq \underbrace{p\pi^{M} + (1-p) * 0 + p\sum_{t=2} \delta^{t-1} * \underbrace{\pi^{C}}_{=0} + (1-p)\sum_{t=2} \delta^{t-1} * 0}_{\text{expected profit of deviation}}$$

$$i.e. \ \delta \geq \frac{1}{2}.$$

A.2 Derivation of the consumer welfare equations

A.2.1 No systematic bailout guarantees

Under coordination ($\delta \ge \frac{1}{2p^2}$): From a consumer welfare perspective, there are six possible states at time *t*: (I) there is a duopoly, banks coordinate their behaviour and the deposits are returned with interest by both banks; (II) there is a duopoly, banks coordinate their behaviour and all deposits are lost because of the negative shocks to both duopolists; (III) there is a duopoly, banks coordinate their behaviour and only one bank receives a negative shock; (IV) there is a monopoly and the deposits are returned with interest; (V) there is a monopoly and the deposits are lost because of a negative shock; (VI) there is no market at all (banks have exited and consumer welfare is *nil*). The respective probabilities are:

$$p_{I}(t) = p^{2t}$$

$$p_{II}(t) = p^{2(t-1)}(1-p)^{2}$$

$$p_{III}(t) = 2\left(p^{2(t-1)}p(1-p)\right) = 2\left(p^{2t-1}(1-p)\right)$$

$$p_{IV}(t) = 2*\left[p^{t-1}\left((1-p)+p(1-p)+p^{2}(1-p)+\dots+p^{t-2}(1-p)\right)\right]*p = 2p^{t}(1-p^{t-1})$$

$$p_{V}(t) = 2*\left[p^{t-1}\left((1-p)+p(1-p)+\dots+p^{t-2}(1-p)\right)\right]*(1-p) = 2p^{t-1}(1-p)(1-p^{t-1})$$

$$p_{VI}(t) = 1-\left(p_{I}(t)+p_{II}(t)+p_{III}(t)+p_{IV}(t)+p_{V}(t)\right).$$

The next step is to assign consumer welfare values to each state:

$$I : W_{C} = W^{M} = \frac{1}{2} \left(\frac{R_{H}}{2}\right)^{2}$$

$$II : \Phi_{C2} = -\frac{R_{H}}{2}$$

$$III : \frac{W^{M}}{2} + \Phi_{C1} = \frac{1}{4} \left(\frac{R_{H}}{2}\right)^{2} - \frac{R_{H}}{4}$$

$$IV : W^{M} = \frac{1}{2} \left(\frac{R_{H}}{2}\right)^{2}$$

$$V : \Phi_{C2} = -\frac{R_{H}}{2}$$

$$VI : 0.$$

Next, we simply sum up these welfare levels (adjusted by the probabilities) over time, accounting for the discount factors. Notice that the sum of the losses is the same as the total size of the NDIS and thus the expected present discounted value of total taxes in the economy, which thus enter as negative terms ($\Phi < 0$):

$$\begin{split} E(W_C^{NB}) &= \sum_{t=1}^{\infty} \delta^{t-1} \left\{ p^{2t} * W^C + p^{2(t-1)} (1-p)^2 * \Phi_{C2} + 2 \left(p^{2t-1} (1-p) \right) * \left(\frac{W^C}{2} + \Phi_{C1} \right) \right\} + \\ &+ \sum_{t=1}^{\infty} \delta^{t-1} \left\{ 2 p^t (1-p^{t-1}) * W^M + 2 p^{t-1} (1-p) (1-p^{t-1}) * \Phi_{C2} \right\} \\ &= \frac{R_H/2}{1-\delta p^2} \left[(1-p) - \frac{p}{4} R_H \right] + \frac{R_H/2}{1-\delta p} \left[\frac{p}{2} R_H - 2(1-p) \right]. \end{split}$$

Under no coordination ($\delta < \frac{1}{2p^2}$): From a consumer welfare perspective, there are again six possible states at time *t*: (I) there is a competitive duopoly and the deposits are returned with interest by both banks; (II) there is a competitive duopoly and all deposits are lost because of the negative shocks to both duopolists; (III) there is a competitive duopoly and only one bank receives a negative shock; (IV) there is a monopoly and the deposits are returned with interest; (V) there is a monopoly and the deposits are returned with interest; (V) there is a monopoly and the deposits are lost because of a negative shock; (VI) there is no market at all (banks have exited and consumer welfare is *nil*). These events occur, respectively, with the same probabilities $p_I(t)$ through $p_{VI}(t)$ that we discussed above; it is just that "duopoly, banks coordinate their behaviour" has to be replaced with "competitive duopoly". However, the welfare levels associated with each state are different:

$$I : W_{NC}^{C} = \frac{R_{H}^{2}}{2}$$

$$II : \Phi_{NC2} = -R_{H}$$

$$III : \frac{W_{NC}^{C}}{2} + \Phi_{NC1} = \frac{R_{H}^{2}}{4} - \frac{R_{H}}{2}$$

$$IV : W^{M} = \frac{1}{2} \left(\frac{R_{H}}{2}\right)^{2}$$

$$V : \Phi_{C2} = -\frac{R_{H}}{2}$$

$$VI : 0.$$

29

We sum again these probability-adjusted welfare levels over time, to obtain:

$$\begin{split} E(W_{NC}^{NB}) &= \sum_{t=1}^{\infty} \delta^{t-1} \left\{ p^{2t} * W_{NC}^{C} + p^{2(t-1)} (1-p)^{2} * \Phi_{NC2} + 2 \left(p^{2t-1} (1-p) \right) * \left(\frac{W_{NC}^{C}}{2} + \Phi_{NC1} \right) \right\} \\ &+ \sum_{t=1}^{\infty} \delta^{t-1} \left\{ 2 p^{t} (1-p^{t-1}) * W^{M} + 2 p^{t-1} (1-p) (1-p^{t-1}) * \Phi_{C2} \right\} \\ &= \frac{R_{H}/2}{1-\delta p^{2}} \left(\frac{p}{2} R_{H} \right) + \frac{R_{H}/2}{1-\delta p} \left[\frac{p}{2} R_{H} - 2 (1-p) \right]. \end{split}$$

A.2.2 Systematic bailout guarantees

We proceed in the same fashion as before. However, here, banks never exit. When consumers' deposits are lost due to the negative shocks, the government refunds them the original capital, as well as paying the direct rescuing costs γ .

Under coordination ($\delta \ge \frac{1}{2}$): There are three scenarios that can characterise the economy at any period t: (I) both banks have a positive shock and return deposits with interest (which occurs with probability $\hat{p}_I(t) = p^2$); (II) only one bank receives a negative shock (probability $\hat{p}_{II}(t) = 2p(1-p)$); (III) both banks receive a negative shock ($\hat{p}_{III}(t) = (1-p)^2$). This is true every period and each state is associated with the following welfare levels:

$$I : W^{M} = \frac{1}{2} \left(\frac{R_{H}}{2}\right)^{2}$$

$$II : \frac{W^{M}}{2} + \Phi_{C1} - \gamma = \frac{1}{4} \left(\frac{R_{H}}{2}\right)^{2} - \frac{R_{H}}{4} - \gamma$$

$$III : \Phi_{C2} - 2\gamma = -\frac{R_{H}}{2} - 2\gamma.$$

We can therefore sum this stream of expected payoffs and then subtract the present discounted value of the total tax bill (NDIS and rescue costs):

$$E(W_C^B) = \sum_{t=1}^{\infty^2} \delta^{t-1} \{ p^2 W^M + 2p(1-p) \left(\frac{W^M}{2} + \Phi_{C1} - \gamma \right) + (1-p)^2 (\Phi_{C2} - 2\gamma) \}$$

= $\frac{R_H/2}{1-\delta} [\frac{p}{4}R_H + p - 1] - \frac{2(1-p)\gamma}{1-\delta}.$

Under no coordination ($\delta < \frac{1}{2}$): We proceed exactly as in the case of coordination. The proba-

bilities are the same as those derived above, but the associated welfare levels are different:

$$I : W_{NC}^{C} = \frac{R_{H}^{2}}{2}$$

$$II : \frac{W_{NC}^{C}}{2} + \Phi_{NC1} - \gamma = \frac{R_{H}^{2}}{4} - \frac{R_{H}}{2} - \gamma$$

$$III : \Phi_{NC2} - 2\gamma = -R_{H} - 2\gamma.$$

Summing up over time:

$$E(W_{NC}^{B}) = \sum_{t=1}^{\infty} \delta^{t-1} \left\{ p^{2} W_{NC}^{C} + 2p(1-p) \left(\frac{W_{NC}^{C}}{2} + \Phi_{NC1} - \gamma \right) + (1-p)^{2} \left(\Phi_{NC2} - 2\gamma \right) \right\}$$

$$= \frac{R_{H}/2}{1-\delta} [pR_{H} - 2(1-p)] - \frac{2(1-p)\gamma}{1-\delta}.$$

A.3 On the direct cost of rescuing

In this section we show the non-negativity of $\widehat{\gamma}_{NC}$ and $\widehat{\gamma}_{C}$. As for the threshold $\widehat{\gamma}_{NC}$:

$$\widehat{\gamma}_{NC} = \frac{1-\delta}{2(1-p)} \left\{ \frac{R_H/2}{1-\delta} [pR_H - 2(1-p)] - \frac{R_H/2}{1-\delta p^2} \left[\frac{p}{2} R_H \right] - \frac{R_H/2}{1-\delta p} \left[\frac{p}{2} R_H - 2(1-p) \right] \right\} \ge 0$$

or

$$\underbrace{pR_{H}\left(\frac{1}{1-\delta}-\frac{1/2}{1-\delta p^{2}}-\frac{1/2}{1-\delta p}\right)}_{>0} + \underbrace{2(1-p)\left(-\frac{1}{1-\delta}+\frac{1}{1-\delta p}\right)}_{<0} \ge 0.$$

It can be shown that the first term is larger in absolute terms. As a result the threshold is positive. To see this remember (Condition 1) that $R_H > 4\frac{1-p}{p}$. Consequently we have that $pR_H > 2(1-p)$. Further notice that

$$\frac{1}{1-\delta} - \frac{1/2}{1-\delta p^2} - \frac{1/2}{1-\delta p} > -\left(-\frac{1}{1-\delta} + \frac{1}{1-\delta p}\right)$$

which gives us the result that $\hat{\gamma}_{NC}$ is positive. As for the threshold $\hat{\gamma}_{C}$:

$$\widehat{\gamma}_{C} = \frac{1-\delta}{2(1-p)} \left\{ \frac{R_{H}/2}{1-\delta} \left[\frac{p}{4} R_{H} - (1-p) \right] - \frac{R_{H}/2}{1-\delta p^{2}} \left[(1-p) - \frac{p}{4} R_{H} \right] - \frac{R_{H}/2}{1-\delta p} \left[\frac{p}{2} R_{H} - 2(1-p) \right] \right\} \ge 0$$

or

$$\underbrace{\frac{p}{4}R_{H}\left[\frac{1}{1-\delta} + \frac{1}{1-\delta p^{2}} - \frac{1}{1-\delta p}\right]}_{>0} + (1-p)\left[-\frac{1}{1-\delta} - \frac{1}{1-\delta p^{2}} + \frac{2}{1-\delta p}\right] \ge 0.$$

For the same argument as before we have $\frac{p}{4}R_H > (1-p)$. Moreover

$$\frac{1}{1-\delta} + \frac{1}{1-\delta p^2} - \frac{1}{1-\delta p} > -\left[-\frac{1}{1-\delta} - \frac{1}{1-\delta p^2} + \frac{2}{1-\delta p}\right]$$

which is true since $\delta p < 1$, hence $\hat{\gamma}_C$ is positive.

A.4 Proof of (i) in Proposition 2

We show that:

$$E(W_{C}^{B}) = \frac{R_{H}/2}{1-\delta} \left[\frac{p}{4} R_{H} + p - 1 \right] - \frac{2(1-p)\gamma}{1-\delta} < E(W_{NC}^{NB}) = \frac{R_{H}/2}{1-\delta p^{2}} \left[\frac{p}{2} R_{H} \right] + \frac{R_{H}/2}{1-\delta p} \left[\frac{p}{2} R_{H} - 2(1-p) \right]$$

or

$$\frac{p}{4}R_{H} - (1-p) < \frac{1-\delta}{1-\delta p^{2}} \left[\frac{p}{2}R_{H}\right] + \frac{1-\delta}{1-\delta p} \left[\frac{p}{2}R_{H} - 2(1-p)\right].$$
(14)

Note that RHS of inequality (14) is continuous and decreasing in δ if $\frac{p}{4}R_H + p - 1 > 0$, which holds by assumption. To see this take the derivatives:

$$\frac{\partial}{\partial \delta} \left(\frac{1-\delta}{1-\delta p^2} \right) = \frac{-(1-\delta p^2) + (1-\delta)p^2}{(1-\delta p^2)^2} = \frac{p^2-1}{(1-\delta p^2)^2} < 0$$
$$\frac{\partial}{\partial \delta} \left(\frac{1-\delta}{1-\delta p} \right) = \frac{-(1-\delta p) + (1-\delta)p}{(1-\delta p)^2} = \frac{p-1}{(1-\delta p)^2} < 0.$$

Yielding:

$$\frac{\partial RHS}{\partial \delta} = \underbrace{\frac{p^2 - 1}{(1 - \delta p^2)^2}}_{<0} \underbrace{\left[\frac{p}{2}R_H\right]}_{>0} + \underbrace{\frac{p - 1}{(1 - \delta p)^2}}_{<0} \underbrace{\left[\frac{p}{2}R_H + 2p - 2\right]}_{>0} < 0.$$

Consequently the RHS of equation (14) is smallest for the largest value of δ in the given range, which is $\delta^{NB} = \frac{1}{2p^2}$. Furthermore, note that inequality (14) holds for R_H close to its minimum permissible value from Condition 1: $R_H > 4\frac{1-p}{p}$.

Next, the LHS and RHS of inequality (14) are continuous and increasing in R_H . Given,

$$\frac{1-\delta}{1-\delta p^2} < \frac{1-\delta}{1-\delta p}$$

the RHS of inequality (14) is guaranteed to increase faster in R_H than the LHS if:

$$\frac{p}{4}R_H - (1-p) < \frac{1-\delta^{NB}}{1-\delta^{NB}p^2} \left[\frac{p}{2}R_H\right] + 2\frac{1-\delta^{NB}}{1-\delta^{NB}p^2} \left[\frac{p}{4}R_H - (1-p)\right],$$

which is guaranteed to hold if:

$$\frac{1}{4} < \frac{1 - \frac{1}{2p^2}}{1 - \frac{1}{2p^2}p^2} \iff p > \frac{2}{\sqrt{7}}.$$

As a result, inequality (14) is guaranteed to hold for all permissible values of R_H if the probability of a positive shock is sufficiently high. We thus reach the result stated in Proposition 2(i): $E(W_C^B) < E(W_{NC}^{NB})$, $\forall p \in (\frac{2}{\sqrt{7}}, 1) \land \frac{1}{2} \le \delta < \frac{1}{2p^2}$.

A.5 **Proof of Proposition 3**

Part (i) of Proposition 3 is proven in Section A.5.1 and part (ii) in Section A.5.2.

A.5.1 Different trigger strategies

From the modified ICCs we can derive $\delta^B(T)$:

$$p\sum_{t=1}^{\infty} \delta^{t-1} \frac{\pi^{M}}{2} \ge p\pi^{M} + p\left(\sum_{t=2}^{T+1} \delta^{t-1} * 0 + \sum_{t=T+2}^{\infty} \delta^{t+1} \frac{\pi^{M}}{2}\right)$$

$$\delta^{B}(T) \ solves \ \frac{1-\delta^{T+1}}{1-\delta} = 2$$
(15)

and $\delta^{NB}(T)$:

$$\sum_{t=1}^{\infty} \delta^{t-1} \left(p^{2t-1} \frac{\pi^M}{2} + p^t (1-p^{t-1}) \pi^M \right) \ge p \pi^M + \sum_{t=2}^{\infty} \delta^{t-1} \left(p^t (1-p^{t-1}) \pi^M + p^{2t-1} \frac{\pi^M}{2} \right)$$
$$\delta^{NB}(T) \text{ solves } \frac{1 - (\delta p^2)^{T+1}}{1 - \delta p^2} = 2.$$
(16)

It can be proven in three steps that $\frac{d(\delta^{NB}(T) - \delta^{B}(T))}{dT} < 0.$

Step 1: Using the implicit function theorem:

$$\frac{d\delta^B(T)}{dT} = \frac{(\delta p^2)ln(\delta)}{-T(1-\delta) - 1 + \delta^{-T}}$$
(17)

and:

$$\frac{d\delta^{NB}(T)}{dT} = \frac{(\delta p^2) ln(\delta p^2)}{-T(1-\delta p^2) - 1 + (\delta p^2)^{-T}}.$$
(18)

Given the conjecture that $\delta p^2 > \frac{1}{2}$ and, hence, $ln(\delta p^2) > -\frac{1}{2}$, we have that $\frac{d\delta^B(T)}{dT} < 0$ and $\frac{d\delta^{NB}(T)}{dT} < 0$. This is because the nominators of equations (17) and (18) are negative and the denominators are positive. The former is immediate and the latter is proven below. As a result, the conjecture that $\delta p^2 > \frac{1}{2}$ holds is confirmed because $\delta^{NB}(T) > \frac{1}{2p^2} \quad \forall T \in [1,\infty)$. The proof that the denominators of equations (17) and (18) are positive follows from a continuity argument. First, notice that:

$$\left(-T(1-\delta p^2)-1+(\delta p^2)^{-T}\right)\Big|_{T=1}=-2+\delta p^2+(\delta p^2)^{-1}>0 \ \text{since } 0<\delta p^2<1.$$

Second:

$$\frac{d(-T(1-\delta p^2)-1+(\delta p^2)^{-T})}{dT} = -1 + \delta p^2 - (\delta p^2)^{-T} ln(\delta p^2) > 0$$

because:

$$\frac{d(-1+\delta p^2 - (\delta p^2)^{-T} ln(\delta p^2))}{dT} = (\delta p^2)^{-T} (ln(\delta p^2))^2 > 0$$

and:

$$(-1+\delta p^2 - (\delta p^2)^{-T} ln(\delta p^2))\big|_{T=1} = -1 + \delta p^2 - (\delta p^2)^{-1} ln(\delta p^2) > 0 \quad \forall \ \frac{1}{2} \le \delta p^2 < 1$$

since:

$$\begin{split} (-1 + \delta p^2 - (\delta p^2)^{-1} ln(\delta p^2)) \big|_{(\delta p^2) \to \frac{1}{2}} &> 0\\ (-1 + \delta p^2 - (\delta p^2)^{-1} ln(\delta p^2)) \big|_{(\delta p^2) \to 1} &= 0\\ \frac{d(-1 + \delta p^2 - (\delta p^2)^{-1} ln(\delta p^2))}{d(\delta p^2)} &= 1 - \frac{1 - ln(\delta p^2)}{(\delta p^2)^2} < 0. \end{split}$$

Hence, by continuity $(-1 + \delta p^2 - (\delta p^2)^{-1} ln(\delta p^2)) > 0 \quad \forall \frac{1}{2} \le \delta p^2 < 1$. As a result, $(-T(1 - \delta p^2) - 1 + (\delta p^2)^{-T}) > 0 \quad \forall T \in [1, \infty)$.

Step 2:

$$\frac{d\frac{d\delta^{NB}(T)}{dT}}{dp} = 2\delta p \frac{ln(\delta p^2)(-T - 1 + 2(\delta p^2)^{-T}) + (-T(1 - \delta p^2) - 1 + (\delta p^2)^{-T})}{(-T(1 - \delta p^2) - 1 + (\delta p^2)^{-T})^2} > 0$$
(19)

given that $\delta p^2 < 1$ and, hence, $ln(\delta p^2) < 0$. This is because $(-T(1 - \delta p^2) - 1 + (\delta p^2)^{-T}) > 0 \quad \forall T \in [1, \infty)$, which was proven in *Step 1*.

Step 3: Notice that $\delta^B(T)$ is only a special case of $\delta^{NB}(T)$, i.e. $\lim_{p\to 1} \delta^{NB}(T) = \delta^B(T)$. As a result:

$$\frac{d(\delta^{NB}(T) - \delta^{B}(T))}{dT} < 0$$
⁽²⁰⁾

because of equation (19). In other words, the intermediate range of discount factors where our result arises increases if the length of the punishment phase (T) is reduced.

A.5.2 Different interest rate on deposits under coordinated behaviour

Consider an interest rate under coordinated behaviour on deposits that is higher than the monopoly interest rate and that leads to lower, but positive, joint profits $\pi_{-}^{M} \equiv \left(\frac{R_{H}}{2} - \varepsilon\right)\left(\frac{R_{H}}{2} + \varepsilon\right) = \pi^{M} - \varepsilon^{2}$, where $\pi^{M} > \varepsilon^{2} > 0$. Let the corresponding critical discount factors be denoted by $\delta^{B}(\varepsilon)$ and $\delta^{NB}(\varepsilon)$. From the modified ICCs we can derive $\delta^{B}(\varepsilon)$:

$$p\sum_{t=1}^{\infty} \delta^{t-1} \frac{\pi_{-}^{M}}{2} \ge p\pi^{M} \Rightarrow \delta^{B}(\varepsilon) = \frac{1}{2} + \frac{\varepsilon^{2}}{2\pi^{M}}$$
(21)

and $\delta^{NB}(\varepsilon)$:

$$\sum_{t=1}^{\infty} \delta^{t-1} \left(p^{2t-1} \frac{\pi_{-}^{M}}{2} + p^{t} (1-p^{t-1}) \pi^{M} \right) \ge p \pi^{M} + \sum_{t=2}^{\infty} \delta^{t-1} \left(p^{t} (1-p^{t-1}) \pi^{M} \right)$$
$$\Rightarrow \ \delta^{NB}(\varepsilon) = \frac{1}{2p^{2}} + \frac{\varepsilon^{2}}{2\pi^{M}} * \frac{1}{p^{2}}.$$
(22)

Hence, $\frac{d(\delta^{NB}(\varepsilon) - \delta^{B}(\varepsilon))}{d\varepsilon} > 0$ because p < 1. Further, $\delta^{NB}(\varepsilon) < 1$ if $\varepsilon^{2} < (2p^{2} - 1)\pi^{M} = (2p^{2} - 1)(\frac{R_{H}}{2})^{2}$.

A.6 Stochastic bailouts

The critical discount factor can be derived following the same steps as in Appendix Section A.1. Let $\hat{p} \equiv p + (1-p)q$ denote a bank's probability of continuation. We have:

$$p_{1}(t) = \hat{p}^{t-1}p(\hat{p}^{t-1}) = \hat{p}^{2t-2}p$$

$$p_{2}(t) = \hat{p}^{t-1}p\left[(1-\hat{p}) + \hat{p}(1-\hat{p}) + \hat{p}^{2}(1-\hat{p}) + \dots + \hat{p}^{t-2}(1-\hat{p})\right] = \hat{p}^{t-1}p(1-\hat{p}^{t-1})$$

$$LHS = \sum_{t=1}^{\infty} \delta^{t-1}\left(\hat{p}^{2t-2}p\frac{\pi^{M}}{2} + \hat{p}^{t-1}p(1-\hat{p}^{t-1})\pi^{M}\right) = \left(\frac{p}{1-\delta\hat{p}} - \frac{p}{2(1-\delta\hat{p}^{2})}\right)\pi^{M}$$

and:

$$p_{6}(t) = \hat{p}^{t-1}p\left[(1-\hat{p}) + \hat{p}(1-\hat{p}) + \hat{p}^{2}(1-\hat{p}) + \dots + \hat{p}^{t-2}(1-\hat{p})\right] = \hat{p}^{t-1}p(1-\hat{p}^{t-1})$$

$$RHS = p\pi^{M} + \sum_{t=2}^{\infty} \delta^{t-1} \left(\hat{p}^{t-1}p(1-\hat{p}^{t-1})\right) \pi^{M} = \left(p + \frac{p\delta\hat{p}}{1-\delta\hat{p}} - \frac{p\delta\hat{p}^{2}}{(1-\delta\hat{p}^{2})}\right) \pi^{M}.$$

The critical discount factor can be computed as $\delta^B(q) = \frac{1}{2\hat{p}^2} = \frac{1}{2(p+(1-p)q)^2}$.

A.7 **Proof of Proposition 4**

We prove part (a) and part (b) of Proposition 4 in turn. The proof of part (a) consists of three steps.

Step 1: As explained in section 5.3 some of the probabilities and consumer welfare levels associated with the different events from Appendix Sections A.1 and A.2 need to be modified for a non-banking industry setting. We now have $p_1(t) = p^{2t}$, $p_2(t) = p^t(1-p^t)$, $p_3(t) = 1-p^t$, $p_4(t) = p^{2(t-1)}p$, $p_5(t) = p^{2(t-1)}(1-p)$, $p_6(t) = p^t(1-p^t)$, $p_7(t) = 1 - p^{2(t-1)} - p^t(1-p^t)$. An examination of the ICCs shows that $\delta^{NB} = \frac{1}{2p^2}$ while $\delta^B = \frac{1}{2}$ and, hence, the result of Proposition 1 prevails in a more general industry setting with a downward-sloping demand curve.

Step 2: Consumer welfare levels without bailouts under coordination and no coordination are, respectively, given by:

State I (w. prob.
$$p_I(t)$$
) :
 $W_C = \frac{1}{2} \left(\frac{R_H}{2}\right)^2$ and $W_{NC}^C = \frac{R_H^2}{2}$

 State II (w. prob. $p_{II}(t)$) :
 $\Phi_{C2} = \Phi_{NC2} = 0$

 State III (w. prob. $p_{III}(t)$) :
 $W^M + \Phi_{C1} = \frac{1}{2} \left(\frac{R_H}{2}\right)^2$ and $W_{NC}^C + \Phi_{NC1} = \frac{R_H^2}{2}$

 State V (w. prob. $p_V(t)$) :
 $\Phi_{C2} = 0$

and with systematic bailout guarantees:

 $\begin{aligned} \text{State II} (w. \text{ prob. } \widehat{p}_{II}(t)) &: \qquad W^M + \Phi_{C1} - \gamma = \frac{1}{2} \left(\frac{R_H}{2}\right)^2 - \gamma \text{ and } W^C_{NC} + \Phi_{NC1} - \gamma = \frac{R_H^2}{2} - \gamma \\ \text{State III} (w. \text{ prob. } \widehat{p}_{III}(t)) &: \qquad \Phi_{C2} - 2\gamma = \Phi_{NC2} - 2\gamma = -2\gamma. \end{aligned}$

Furthermore, we can derive:

$$E(W_C^B) = \frac{1}{2} \left(\frac{R_H}{2}\right)^2 \frac{2p - p^2}{1 - \delta} - \frac{2(1 - p)}{1 - \delta}\gamma$$

$$E(W_{NC}^{NB}) = \left(\frac{3(2p - p^2)}{1 - \delta p^2} + \frac{2p}{1 - \delta p} - \frac{p^2}{1 - \delta p^2}\right) \frac{1}{2} \left(\frac{R_H}{2}\right)^2.$$

Step 3: For $\gamma = 0$, $E(W_C^B) < E(W_{NC}^{NB})$ holds if:

$$\frac{2p-p^2}{1-\delta} < 3\frac{2p-p^2}{1-\delta p^2} + \frac{2p}{1-\delta p} - \frac{p^2}{1-\delta p^2}.$$
(23)

A simple sufficient condition for inequality (23) to hold is that $p > \underline{p}' = \sqrt{3/5} \approx 0.77$. Hence, the result of Proposition 2 prevails in a more general industry setting with a downward-sloping demand curve if the probability of a negative shock is not too high. This concludes the proof of part (*a*).

The proof of part (b) of Proposition 4 consists of two steps.

Step 1: The total welfare levels (TW) associated with the different events from Appendix Sections A.1 and A.2 without bailouts are under coordination and no coordination, respectively, given by:

State I (w. prob.
$$p_I(t)$$
) : $TW_C = \frac{3}{2} \left(\frac{R_H}{2}\right)^2$ and $TW_{NC}^C = \frac{R_H^2}{2}$
State III (w. prob. $p_{III}(t)$) : $TW_C = \frac{3}{2} \left(\frac{R_H}{2}\right)^2$ and $TW_{NC}^C = \frac{R_H^2}{2}$
State IV (w. prob. $p_{IV}(t)$) : $TW^M = \frac{3}{2} \left(\frac{R_H}{2}\right)^2$ and $TW^M = \frac{3}{2} \left(\frac{R_H}{2}\right)^2$

and with systematic bailout guarantees:

$$\begin{aligned} \text{State I} (w. \text{ prob. } \widehat{p}_{I}(t)) &: & TW_{C} = \frac{3}{2} \left(\frac{R_{H}}{2}\right)^{2} \text{ and } TW_{NC}^{C} = \frac{R_{H}^{2}}{2} \\ \text{State II} (w. \text{ prob. } \widehat{p}_{II}(t)) &: & TW_{C} - \gamma = \frac{3}{2} \left(\frac{R_{H}}{2}\right)^{2} - \gamma \text{ and } TW_{NC}^{C} - \gamma = \frac{R_{H}^{2}}{2} - \gamma \\ \text{State III} (w. \text{ prob. } \widehat{p}_{III}(t)) &: & \Phi_{C2} - 2\gamma = \Phi_{NC2} - 2\gamma = -2\gamma. \end{aligned}$$

We can derive:

$$E(TW_{C}^{B}) = \frac{3}{2} \left(\frac{R_{H}}{2}\right)^{2} \frac{2p - p^{2}}{1 - \delta} - \frac{2(1 - p)}{1 - \delta}\gamma$$
$$E(TW_{NC}^{NB}) = \left(-\frac{\frac{4}{3}p^{2}}{1 - \delta p} + \frac{\frac{2}{3}p}{1 - \delta p^{2}} + \frac{2p}{1 - \delta p}\right) \frac{3}{2} \left(\frac{R_{H}}{2}\right)^{2}.$$

Step 2: For $\gamma = 0$, $E(W_C^B) < E(W_{NC}^{NB})$ holds if:

$$\frac{2p - p^2}{1 - \delta} < \frac{1}{3} \left(\frac{2p}{1 - \delta p^2} - \frac{p^2}{1 - \delta p} \right) + \frac{2p - p^2}{1 - \delta p},\tag{24}$$

Notice that the derivative of the left-hand side of inequality (24) with respect to δ is positive and larger than the derivative of the right-hand side of inequality (24) with respect to δ , whenever inequality (24) holds. As a result, inequality (24) is guaranteed to hold if:

$$\frac{2p-p^2}{1-\delta^{NB}} < \frac{1}{3} \left(\frac{2p}{1-\delta^{NB}p^2} - \frac{p^2}{1-\delta^{NB}p} \right) + \frac{2p-p^2}{1-\delta^{NB}p},$$
(25)

or:

$$\frac{6p - 3p^2}{1 - \frac{1}{2p^2}} < \frac{6p - 4p^2}{1 - \frac{1}{2p}} + 4p.$$
(26)

The above inequality holds for $p \to 1$. Furthermore, there exists a lower bound $\underline{p}' > \underline{p}$ such that inequality (26) holds for all $p \in (\underline{p}', 1]$. Hence, the result of Proposition 2 prevails in a more general industry setting for both the consumer welfare and the total welfare standard, provided the probability of a negative shock is not too high. A sufficient condition is given by $p > \underline{p}'' \approx 0.87$. This concludes the proof of part (*b*).

References

- [1] Allen, F., and Gale, D., "Competition and financial stability," *Journal of Money, Credit and Banking*, 2004, 36(3), 453-480.
- [2] Beck, T., Coyle, D., Dewatripont, M., Freixas, X., and Seabright, P., "Bailing Out the Banks: Reconciling Stability and Competition," *Centre for Economic Policy Research* (*CEPR*), London, 2010.
- [3] Besley, T., Seabright, P., Rockett, K., and Sorensen, P. B., "The effects and policy implications of State aids to industry: an economic analysis," *Economic Policy*, 1999, 14(28), 15-53.
- [4] Boyd, J. H., and De Nicoló, G., "The theory of bank risk taking and competition revisited," *Journal of Finance*, 2005, 60(3), 1329-1343.
- [5] Buelens, C., Garnier, G., Meiklejohn, R., and Johnson, M., "The economic analysis of state aid: some open questions," *European Economy Economic Papers* 286, 2007.
- [6] Carletti, E., "Competition and regulation in banking" in A. V. A. Boot, and A. V. Thakor, eds., *Handbook of Financial Intermediation and Banking*, Elsevier North Holland, Amsterdam, 2008.
- [7] Collie, D. R., "State aid in the European Union: the prohibition of subsidies in an integrated market," *International Journal of Industrial Organization*, 2000, 18(6), 867-884.
- [8] **Dewatripont, M., and Seabright, P.**, "'Wasteful' public spending and State aid control," *Journal of the European Economic Association*, 2006, 4(2-3), 513-522.
- [9] **European Commission**, "Communication from the Commission Community guidelines on State aid for rescuing and restructuring firms in difficulty," *Official Journal C 244*, 2004, 1.10.2004, 2-17.
- [10] European Commission, "Communication on the application of State aid rules to measures taken in relation to financial institutions in the context of the current global financial crisis," *Official Journal C* 270, 2008, 25.10.2008, 8-14.

- [11] European Commission, "Communication from the Commission Temporary Community framework for State aid measures to support access to finance in the current financial and economic crisis," *Official Journal C 16*, 2009, 22.01.2009, 1-9.
- [12] Freixas, X., Parigi, B. M., and Rochet, J.-C., "The lender of last resort: A twenty-first century approach," *Journal of the European Economic Association*, 2004, 2(6), 1085-1115.
- [13] Freixas, X., and Rochet, J.-C., *Microeconomics of banking*, MIT Press, Cambridge MA, 2008.
- [14] Friedriszick, H. W., Roeller, L.-H., and Verouden, V., "European State aid control: an economic framework," in P. Buccirossi, ed., *Handbook of Antitrust Economics*, MIT Press, Cambridge, 2008.
- [15] Gale, D., and Vives, X., "Dollarization, bailouts, and the stability of the banking system," *Quarterly Journal of Economics*, 2002, 117(2), 467-502.
- [16] Gropp, R., Hakenes, H., and Schnabel, I., "Competition, risk-shifting, and public bail-out policies," *Review of Financial Studies*, 2011, 24(6), 2084-2120.
- [17] Hainz, C., and Hakenes, H., "The politician and his banker," *Journal of Public Economics*, 2012, 96(1-2), 218-225.
- [18] Ivaldi, M., Jullien, B., Rey, P., Seabright, P., and Tirole, J., "The Economics of tacit collusion," *IDEI Working Paper*, 186, 2003, Final Report for DG Competition, European Commission.
- [19] Keeley, M. C., "Deposit insurance, risk and market power in banking," *American Economic Review*, 1990, 80(5), 1183-1200.
- [20] Klein, M. A., "A theory of the banking firm," *Journal of Money, Credit and Banking*, 1971, 3(2), 205-218.
- [21] Lyons, B., "Competition policy, bailouts and the economic crisis", *CCP Working Paper*, 09-4, 2009.

- [22] Martin, S., and Valbonesi, P., "Equilibrium State aid in integrating markets," *B.E. Journal of Economic Analysis & Policy*, 2008, 8(1) Topics, 1-37.
- [23] Monti, M., "Deposit, credit, and interest rate determination under alternative bank objectives" in G. P. Szegö, and K. Shell, eds., *Mathematical methods in investment and finance*, Amsterdam: North Holland, 1972.
- [24] Mouraviev, I., and Rey, P., "Collusion and leadership," *International Journal of Industrial Organization*, 2011, 29(6), 705-17.
- [25] Nitsche, R., and Heidhues, P., "Study on methods to analyse the impact of State aid on competition," *European Economy Economic Papers*, 244, 2006.
- [26] OFT, "Public subsidies A report by the Office of Fair Trading", OFT 750, 2004.
- [27] **Perotti, E. C., and Suarez, J.**, "Last bank standing: what do I gain if you fail?", *European Economic Review*, 2002, 46, 1599-1622.
- [28] Schinkel, M. P., and Randag, F., "State-aided Price Coordination in Dutch Mortgage Banking", *Unpublished manuscript*, 2012.
- [29] Spector, D., "State Aids: Economic Analysis and Practice in the European Union," in X. Vives, ed., *Competition Policy in the EU: Fifty Years on from the Treaty of Rome*, Oxford University Press, 2009.
- [30] Stigler, G. J., "A theory of oligopoly," *Journal of Political Economy*, 1964, 72(1), 44-61.
- [31] Vives, X., "Competition and stability in banking," CEPR Policy Insight, 50, 2010

Earlier Working Papers:

For a complete list of Working Papers published by Sveriges Riksbank, see www.riksbank.se

Estimation of an Adaptive Stock Market Model with Heterogeneous Agents by Henrik Amilon	2005:177
Some Further Evidence on Interest-Rate Smoothing: The Role of Measurement Errors in the Output Gap by Mikael Apel and Per Jansson	2005:178
Bayesian Estimation of an Open Economy DSGE Model with Incomplete Pass-Through by Malin Adolfson, Stefan Laséen, Jesper Lindé and Mattias Villani	2005:179
Are Constant Interest Rate Forecasts Modest Interventions? Evidence from an Estimated Open Economy DSGE Model of the Euro Area <i>by Malin Adolfson, Stefan Laséen, Jesper Lindé and Mattias Villani</i>	2005:180
Inference in Vector Autoregressive Models with an Informative Prior on the Steady State by Mattias Villani	2005:181
Bank Mergers, Competition and Liquidity <i>by Elena Carletti, Philipp Hartmann and Giancarlo Spagnolo</i>	2005:182
Testing Near-Rationality using Detailed Survey Data <i>by Michael F. Bryan and Stefan Palmqvist</i>	2005:183
Exploring Interactions between Real Activity and the Financial Stance by Tor Jacobson, Jesper Lindé and Kasper Roszbach	2005:184
Two-Sided Network Effects, Bank Interchange Fees, and the Allocation of Fixed Costs by Mats A. Bergman	2005:185
Trade Deficits in the Baltic States: How Long Will the Party Last? <i>by Rudolfs Bems and Kristian Jönsson</i>	2005:186
Real Exchange Rate and Consumption Fluctuations follwing Trade Liberalization by Kristian Jönsson	2005:187
Modern Forecasting Models in Action: Improving Macroeconomic Analyses at Central Banks by Malin Adolfson, Michael K. Andersson, Jesper Lindé, Mattias Villani and Anders Vredin	2005:188
Bayesian Inference of General Linear Restrictions on the Cointegration Space by Mattias Villani	2005:189
Forecasting Performance of an Open Economy Dynamic Stochastic General Equilibrium Model by Malin Adolfson, Stefan Laséen, Jesper Lindé and Mattias Villani	2005:190
Forecast Combination and Model Averaging using Predictive Measures by Jana Eklund and Sune Karlsson	2005:191
Swedish Intervention and the Krona Float, 1993-2002 <i>by Owen F. Humpage and Javiera Ragnartz</i>	2006:192
A Simultaneous Model of the Swedish Krona, the US Dollar and the Euro by Hans Lindblad and Peter Sellin	2006:193
Testing Theories of Job Creation: Does Supply Create Its Own Demand? <i>by Mikael Carlsson, Stefan Eriksson and Nils Gottfries</i>	2006:194
Down or Out: Assessing The Welfare Costs of Household Investment Mistakes by Laurent E. Calvet, John Y. Campbell and Paolo Sodini	2006:195
Efficient Bayesian Inference for Multiple Change-Point and Mixture Innovation Models by Paolo Giordani and Robert Kohn	2006:196
Derivation and Estimation of a New Keynesian Phillips Curve in a Small Open Economy by Karolina Holmberg	2006:197
Technology Shocks and the Labour-Input Response: Evidence from Firm-Level Data by Mikael Carlsson and Jon Smedsaas	2006:198
Monetary Policy and Staggered Wage Bargaining when Prices are Sticky by Mikael Carlsson and Andreas Westermark	2006:199
The Swedish External Position and the Krona <i>by Philip R. Lane</i>	2006:200

Price Setting Transactions and the Role of Denominating Currency in FX Markets by Richard Friberg and Fredrik Wilander	
The geography of asset holdings: Evidence from Sweden <i>by Nicolas Coeurdacier and Philippe Martin</i>	2007
Evaluating An Estimated New Keynesian Small Open Economy Model <i>by Malin Adolfson, Stefan Laséen, Jesper Lindé and Mattias Villani</i>	2007:
The Use of Cash and the Size of the Shadow Economy in Sweden by Gabriela Guibourg and Björn Segendorf	2007:
Bank supervision Russian style: Evidence of conflicts between micro- and macro-prudential concerns by Sophie Claeys and Koen Schoors	2007:
Optimal Monetary Policy under Downward Nominal Wage Rigidity by Mikael Carlsson and Andreas Westermark	2007:
Financial Structure, Managerial Compensation and Monitoring <i>by Vittoria Cerasi and Sonja Daltung</i>	2007:
Financial Frictions, Investment and Tobin's q <i>by Guido Lorenzoni and Karl Walentin</i>	2007:
Sticky Information vs Sticky Prices: A Horse Race in a DSGE Framework <i>by Mathias Trabandt</i>	2007:
Acquisition versus greenfield: The impact of the mode of foreign bank entry on information and bank lending rates <i>by Sophie Claeys and Christa Hainz</i>	2007:
Nonparametric Regression Density Estimation Using Smoothly Varying Normal Mixtures by Mattias Villani, Robert Kohn and Paolo Giordani	2007:
The Costs of Paying – Private and Social Costs of Cash and Card by Mats Bergman, Gabriella Guibourg and Björn Segendorf	2007:
Using a New Open Economy Macroeconomics model to make real nominal exchange rate forecasts by Peter Sellin	2007:
Introducing Financial Frictions and Unemployment into a Small Open Economy Model by Lawrence J. Christiano, Mathias Trabandt and Karl Walentin	2007:
Earnings Inequality and the Equity Premium <i>by Karl Walentin</i>	2007:
Bayesian forecast combination for VAR models <i>by Michael K. Andersson and Sune Karlsson</i>	2007:
Do Central Banks React to House Prices? <i>by Daria Finocchiaro and Virginia Queijo von Heideken</i>	2007:
The Riksbank's Forecasting Performance <i>by Michael K. Andersson, Gustav Karlsson and Josef Svensson</i>	2007:
Macroeconomic Impact on Expected Default Freqency <i>by Per Åsberg and Hovick Shahnazarian</i>	2008:
Monetary Policy Regimes and the Volatility of Long-Term Interest Rates <i>by Virginia Queijo von Heideken</i>	2008:
Governing the Governors: A Clinical Study of Central Banks <i>by Lars Frisell, Kasper Roszbach and Giancarlo Spagnolo</i>	2008:
The Monetary Policy Decision-Making Process and the Term Structure of Interest Rates by Hans Dillén	2008:
How Important are Financial Frictions in the U S and the Euro Area by Virginia Queijo von Heideken	2008:
Block Kalman filtering for large-scale DSGE models <i>by Ingvar Strid and Karl Walentin</i>	2008:
Optimal Monetary Policy in an Operational Medium-Sized DSGE Model <i>by Malin Adolfson, Stefan Laséen, Jesper Lindé and Lars E. O. Svensson</i>	2008:
Firm Default and Aggregate Fluctuations	2008:

Re-Evaluating Swedish Membership in EMU: Evidence from an Estimated Model by Ulf Söderström	2008:227
The Effect of Cash Flow on Investment: An Empirical Test of the Balance Sheet Channel by Ola Melander	2009:228
Expectation Driven Business Cycles with Limited Enforcement by Karl Walentin	2009:229
Effects of Organizational Change on Firm Productivity by Christina Håkanson	2009:230
Evaluating Microfoundations for Aggregate Price Rigidities: Evidence from Matched Firm-Level Data on Product Prices and Unit Labor Cost <i>by Mikael Carlsson and Oskar Nordström Skans</i>	2009:231
Monetary Policy Trade-Offs in an Estimated Open-Economy DSGE Model by Malin Adolfson, Stefan Laséen, Jesper Lindé and Lars E. O. Svensson	2009:232
Flexible Modeling of Conditional Distributions Using Smooth Mixtures of Asymmetric Student T Densities <i>by Feng Li, Mattias Villani and Robert Kohn</i>	2009:233
Forecasting Macroeconomic Time Series with Locally Adaptive Signal Extraction by Paolo Giordani and Mattias Villani	2009:234
Evaluating Monetary Policy <i>by Lars E. O. Svensson</i>	2009:235
Risk Premiums and Macroeconomic Dynamics in a Heterogeneous Agent Model by Ferre De Graeve, Maarten Dossche, Marina Emiris, Henri Sneessens and Raf Wouters	2010:236
Picking the Brains of MPC Members by Mikael Apel, Carl Andreas Claussen and Petra Lennartsdotter	2010:237
Involuntary Unemployment and the Business Cycle by Lawrence J. Christiano, Mathias Trabandt and Karl Walentin	2010:238
Housing collateral and the monetary transmission mechanism by Karl Walentin and Peter Sellin	2010:239
The Discursive Dilemma in Monetary Policy by Carl Andreas Claussen and Øistein Røisland	2010:240
Monetary Regime Change and Business Cycles by Vasco Cúrdia and Daria Finocchiaro	2010:241
Bayesian Inference in Structural Second-Price common Value Auctions by Bertil Wegmann and Mattias Villani	2010:242
Equilibrium asset prices and the wealth distribution with inattentive consumers by Daria Finocchiaro	2010:243
Identifying VARs through Heterogeneity: An Application to Bank Runs by Ferre De Graeve and Alexei Karas	2010:244
Modeling Conditional Densities Using Finite Smooth Mixtures by Feng Li, Mattias Villani and Robert Kohn	2010:245
The Output Gap, the Labor Wedge, and the Dynamic Behavior of Hours by Luca Sala, Ulf Söderström and Antonella Trigari	2010:246
Density-Conditional Forecasts in Dynamic Multivariate Models by Michael K. Andersson, Stefan Palmqvist and Daniel F. Waggoner	2010:247
Anticipated Alternative Policy-Rate Paths in Policy Simulations by Stefan Laséen and Lars E. O. Svensson	2010:248
MOSES: Model of Swedish Economic Studies by Gunnar Bårdsen, Ard den Reijer, Patrik Jonasson and Ragnar Nymoen	2011:249
The Effects of Endogenuos Firm Exit on Business Cycle Dynamics and Optimal Fiscal Policy by Lauri Vilmi	2011:250
Parameter Identification in a Estimated New Keynesian Open Economy Model by Malin Adolfson and Jesper Lindé	2011:251
Up for count? Central bank words and financial stress by Marianna Blix Grimaldi	2011:252

Wage Adjustment and Productivity Shocks by Mikael Carlsson, Julián Messina and Oskar Nordström Skans	2011:253
Stylized (Arte) Facts on Sectoral Inflation by Ferre De Graeve and Karl Walentin	2011:254
Hedging Labor Income Risk by Sebastien Betermier, Thomas Jansson, Christine A. Parlour and Johan Walden	2011:255
Taking the Twists into Account: Predicting Firm Bankruptcy Risk with Splines of Financial Ratios by Paolo Giordani, Tor Jacobson, Erik von Schedvin and Mattias Villani	2011:256
Collateralization, Bank Loan Rates and Monitoring: Evidence from a Natural Experiment by Geraldo Cerqueiro, Steven Ongena and Kasper Roszbach	2012:257
On the Non-Exclusivity of Loan Contracts: An Empirical Investigation by Hans Degryse, Vasso Ioannidou and Erik von Schedvin	2012:258
Labor-Market Frictions and Optimal Inflation by Mikael Carlsson and Andreas Westermark	2012:259
Output Gaps and Robust Monetary Policy Rules by Roberto M. Billi	2012:260
The Information Content of Central Bank Minutes by Mikael Apel and Marianna Blix Grimaldi	2012:261
The Cost of Consumer Payments in Sweden by Björn Segendorf and Thomas Jansson	2012:262
Trade Credit and the Propagation of Corporate Failure: An Empirical Analysis by Tor Jacobson and Erik von Schedvin	2012:263
Structural and Cyclical Forces in the Labor Market During the Great Recession: Cross-Country Evidence by Luca Sala, Ulf Söderström and AntonellaTrigari	2012:264
Pension Wealth and Household Savings in Europe: Evidence from SHARELIFE by Rob Alessie, Viola Angelini and Peter van Santen	2013:265
Long-Term Relationship Bargaining by Andreas Westermark	2013:266
Using Financial Markets To Estimate the Macro Effects of Monetary Policy: An Impact-Identified FAVAR* by Stefan Pitschner	2013:267
DYNAMIC MIXTURE-OF-EXPERTS MODELS FOR LONGITUDINAL AND DISCRETE-TIME SURVIVAL DATA by Matias Quiroz and Mattias Villani	2013:268
Conditional euro area sovereign default risk by André Lucas, Bernd Schwaab and Xin Zhang	2013:269
Nominal GDP Targeting and the Zero Lower Bound: Should We Abandon Inflation Targeting?* by Roberto M. Billi	2013:270
Un-truncating VARs* by Ferre De Graeve and Andreas Westermark	2013:271
Housing Choices and Labor Income Risk by Thomas Jansson	2013:272
Identifying Fiscal Inflation*	2013:273
by Ferre De Graeve and Virginia Queijo von Heideken On the Redistributive Effects of Inflation: an International Perspective*	2013:274
by Paola Boel Business Cycle Implications of Mortgage Spreads*	2013:275
by Karl Walentin Approximate dynamic programming with post-decision states as a solution method for dynamic	2013:276
economic models by Isaiah Hull A detrimental feedback loop: deleveraging and adverse selection	2013:277
by Christoph Bertsch Distortionary Fiscal Policy and Monetary Policy Goals	2013:278
by Klaus Adam and Roberto M. Billi Predicting the Spread of Financial Innovations: An Epidemiological Approach	2013:279

Firm-Level Evidence of Shifts in the Supply of Credit	2013:280
by Karolina Holmberg	
Lines of Credit and Investment: Firm-Level Evidence of Real Effects of the Financial Crisis	2013:281
by Karolina Holmberg	
A wake-up call: information contagion and strategic uncertainty	2013:282
by Toni Ahnert and Christoph Bertsch	
Debt Dynamics and Monetary Policy: A Note	2013:283
by Stefan Laséen and Ingvar Strid	
Optimal taxation with home production	2014:284
by Conny Olovsson	
Incompatible European Partners? Cultural Predispositions and Household Financial Behavior	2014:285
by Michael Haliassos, Thomas Jansson and Yigitcan Karabulut	
How Subprime Borrowers and Mortgage Brokers Shared the Piecial Behavior	2014:286
by Antje Berndt, Burton Hollifield and Patrik Sandås	
The Macro-Financial Implications of House Price-Indexed Mortgage Contracts	2014:287
by Isaiah Hull	
Does Trading Anonymously Enhance Liquidity?	2014:288
by Patrick J. Dennis and Patrik Sandås	



Sveriges Riksbank Visiting address: Brunkebergs torg 11 Mail address: se-103 37 Stockholm

Website: www.riksbank.se Telephone: +46 8 787 00 00, Fax: +46 8 21 05 31 E-mail: registratorn@riksbank.se